Carbonate Melts and Carbonatites

Adrian P. Jones

Earth Sciences, University College London Gower Street, London WC1E 6BT, United Kingdom adrian.jones@ucl.ac.uk

Matthew Genge

Earth Sciences and Engineering, Imperial College London S Kensington, London, SW7 2AZ, United Kingdom m.genge@imperial.ac.uk

Laura Carmody

Earth Sciences, University College London Gower Street, London WC1E 6BT, United Kingdom

(presently at Earth and Planetary Sciences, University of Tennessee Knoxville, Tennessee 37996, U.S.A.) lcarmod1@utk.edu

INTRODUCTION

Carbonatites are familiar to students of petrology as rare igneous rocks formed predominantly of carbonate, whose only modern expression is a single active volcano that erupts strongly alkaline carbonate lavas with no direct match in Earth's geological record (see Lengai movie in the electronic version of this chapter or on the MSA RiMG website). Based on their Sr-Nd-Pb isotopic data, stable isotopic compositions, noble gases, and experimental phase equilibria, they are derived from the mantle, showing almost no sign of contamination by the crust.

As liquids, carbonate melts have remarkable physical properties, which set them apart from the alkaline silicate melts with which they are often temporally associated. They show very high solubilities of many elements considered rare in silicate magmas, and they have the highest known melt capacities for dissolving water and other volatile species like halogens at crustal pressures. They are highly efficient transport agents of carbon from the mantle to the crust, remaining mobile over extraordinary ranges of temperature, and their very low viscosity should enhance connectivity along grain boundaries in the mantle where they are implicated in geochemical enrichment processes related to metasomatism.

Most carbonatites have unambiguous origins in the mantle and the limit to their depth is not known, but the likelihood that they may exist in the lower mantle (Kaminsky et al. 2009, 2012; Stoppa et al. 2009) needs to be appraised since they may exert a fundamental control on the mobility and long-term storage of deep carbon in Earth. Ultimately the stability of carbonate melt is an extension of the stability of carbonate minerals (Hazen et al. 2013a,b) subject critically to the mantle oxidation state (Luth 1993; Frost and McCammon 2008); carbonatemelts have also been predicted in the oceanic low-velocity zone and deep mantle (Hauri et al. 1993; Presnall and Gudfinnsson 2005) by laboratory petrology experiments (Wyllie 1995). Much remains to be discovered about carbonate melts at very high-pressures.

DOI: 10.2138/rmg.2013.75.10





VIDEO: Erupting Lengai volcano. For readers of the electronic version of this chapter, the video can be activated by either clicking on the play button or the image above. The video shows black natrocarbonatite lava spewing from one of several white "hornito" structures at the summit of Oldoinyo Lengai volcano in the East African Rift, Tanzania. This carbonatite lava is the lowest temperature (< 600 °C) and lowest viscosity lava known, and is seen dissolving a channel for itself before it rapidly overflows the rim of the crater. The last part of the movie shows a standing wave caused by a small obstruction near the crater rim. Besides the scientists' voices, the soundtrack records the strange clinking and water-like murmurs of the lava itself. The movie was filmed by Tobias Fischer, University of New Mexico during a 2005 Oldoinyo Lengai expedition led by Pete Burnard and Bernard Marty, CNRS, France. The volcano has a recent history typified by passive eruption of natrocarbonatite as shown in the movie, interspersed with larger dangerous explosive eruptions every few decades. The last major eruption in 2007-8 destroyed all of the crater hornitos in the movie and excavated a deep new summit crater; it was preceded by tremors measuring up to 6 on the Richter scale.

Beyond the current solid media experiments with piston cylinder, multi-anvil press, and diamond-anvil cell (e.g., calcite-dolomite-aragonite; Kraft et al. 1991), we may look to carbonate inclusions in diamonds (Kaminsky et al. 2001, 2009; Brenker et al. 2007; Kaminsky 2012) and high-pressure shock wave environments for clues, including shocked carbonate from impact craters, which can show isotopic shifts (δ^{13} C vary 5 per mil; Martinez et al. 1994, 1995; Jones et al. 2000a). Another unique property of carbonate melts is their high electrical conductivity—up to three orders of magnitude greater than silicate melts and five orders of magnitude higher than hydrated mantle material (see section "Occurrence of carbonatities"). Consequently, carbonate melts have been invoked to explain deep regions of the mantle asthenosphere characterized by anomalous conductivity. The presence of low volume (0.1%) carbonate melts are contenders to explain electrically conductive mantle regions, previously thought to be caused by silicate melts or water-bearing olivine (Gaillard et al. 2008).

Several books and reviews have been written about the systematic geochemistry and mineralogy and origin of carbonatites (Tuttle and Gittins 1966; Bell 1989; Bell et al. 1998; Jones 2000; Mitchell 2005; Woolley and Church 2005; Woolley and Kjarsgaard 2008a; Downes et al. 2012). Fundamental understanding of carbonatites was largely achieved in the last century when engineering developments in technology enabled experimental petrology to unlock the secrets of how carbonatites actually form, including their important connections with water, enabling early formative predictions about the stability of carbonate minerals in the upper mantle; the significance of free $\rm CO_2$ and $\rm H_2O$ in the mantle transition zone; the derivation of kimberlitic and carbonatitic melts; and mantle metasomatism (Wyllie and Tuttle 1960, 1962; Wyllie and Huang 1976). The purpose of this review is to provide a framework for understanding carbonate melts, to highlight their potential role in providing vertical connectivity and pathways for deep carbon

to be transferred from the mantle to Earth's surface, and to illustrate how further technological advances are still required to answer even the most basic questions about the abundance and mobility of carbon in Earth's deep interior.

CARBONATE MELTS

Physical properties

Very low magmatic temperatures and very low viscosity are striking features of alkalicarbonatite lavas at low pressure, for example at the sole active volcano Oldoinyo Lengai in Tanzania (Treiman and Schedl 1983; Krafft and Keller 1989; Dawson et al. 1990; Oppenheimer 1998). The low carbonate melt viscosity was first measured accurately in experiments using in-situ synchrotron radiation to track rapidly falling spheres (Dobson et al. 1996) and is compared with other data (Wolff 1994; Jones et al. 1995a) in Table 1. We note that only natural high *PT* iron-rich melts in Earth's core may approach such extremely low viscosities (Dobson et al. 2000).

Calculated physical properties by Genge et al. (1995b) predict that $CaCO_3$ melt densities increase from 2000 kg m⁻³ at P=0.1 GPa to 2900 kg m⁻³ at P=10.0 GPa, suggesting carbonate melts are significantly more compressible than silicate melts. Estimates of the constant pressure heat capacity of 1.65-1.90 J g⁻¹ K⁻¹, isothermal compressibilities of 0.012- 0.01×10^{-10} Pa⁻¹ and thermal expansivities of 1.886- 0.589×10^{-4} K⁻¹ were also calculated (Genge et al. 1995b). Self-diffusion coefficients qualitatively suggest that $CaCO_3$ melts have very low viscosities at high-pressures to 11 GPa.

Although no other atomic simulations of carbonate melts have been performed, quantum mechanical *ab initio* evolutionary models, which allow the most energetically stable atomic

Table 1. Carbonate melt physical data measured *in situ* using synchrotron X-ray falling sphere method and calculations for pressures up to 5.5 GPa. Source references [1] Dobson et al. (1996), [2] Genge et al. (1995b) [3] Wolff (1994).

Composition	Pressure (GPa)	<i>T</i> (°C)	Density (g/cm ³)	Comment	Viscosity (PaS)	Reference
$K_2Mg(CO_3)_2$	atm	500	2.262			[1]
$K_2Ca(CO_3)_2$	atm	859	2.058			
$MgCO_3 = Mc$	atm		2.30			[2]
$K_2Mg(CO_3)_2$	3.00	800			0.036	[1]
	3.00	900			0.022	[1]
	5.50	1200			0.006	[1]
$K_2Ca(CO_3)_2 = Kc$	2.50	950	2.75		0.032	[1]
	2.50	1150	2.58		0.018	[1]
	4.00	1050	2.80		0.023	[1]
Mc _{.25} Kc _{.75}	2.00	1250			0.065	[1]
K_2CO_3	4.00	1500	3.10		0.023	[1]
RE-Carbonatite	3.00	530	4.10		0.155	[1]
CaCO ₃				Thermal expan	nsivity	[2]
Ca-carbonatite	atm	800		calculated	0.08	[3]
Natrocarbonatite	atm	800		calculated	0.008	[3]

structures to be predicted, suggest that radical transformation of carbonate mineral structures occur at lower mantle pressures (Oganov et al. 2008, 2013). Simulations predict that the stable MgCO₃ and CaCO₃ phases at pressures >82 GPa and >19 GPa respectively are dominated by corner-sharing CO₄ tetrahedra networks, with those of CaCO₃ adopting a β -cristobalite structure, and MgCO₃ adopting a pyroxene-like structure at pressures >110 GPa. Such predictions are supported experimentally by recovered Mg-Fe carbonates with polymerized structures (Boulard et al. 2011). The formation of CO₄⁴⁻ at high-pressure was predicted (Genge 1994) because it is compatible with the similar electronic configurations of C and Si, which satisfy the requirements of both sp^2 (trigonal) and sp^3 (tetrahedral) hybridization. Transformation from carbonate structures to tetrahedral CO₄ groups, however, requires the breaking of pp bonds and the formation of antibonding orbitals and is likely to be associated with significant activation energy. Metastable carbonate phases, therefore, are likely to be present across the transition region of the mantle at which such transformations occur. Indeed *ab initio* models predict that numerous energetically similar metastable phases exist for MgCO₃ (Oganov et al. 2013).

Atomic structure of carbonate melts

The atomic structures of carbonate melts have been little studied in comparison to the structure of silicate melts, but are fundamental in controlling their physical and chemical behavior in natural systems. Carbonate melts are ionic liquids consisting of carbonate CO₃²⁻ molecular anions and metal cations that interact principally due to coulombic interactions and are thus very different from silicate melts, which have network structures characterized by polymerization (Mysen 1983). Ionic carbonate melts have been considered to be structureless with no definite association between metal cations and carbonate molecules (Treiman and Schedl 1983). However the combined evidence from phase relations of carbonates, the solubility of metals in carbonate liquids, and the spectroscopy of carbonate glasses and atomic simulations, suggests that carbonate liquids have structure at scales larger than their component molecular groups.

Carbonate melts as ionic liquids

The ionic nature of carbonate melts and their inability to polymerize to form network structures is their most fundamental property and is a consequence of the electronic structure and intra-molecular bonding of the carbonate ion. Consideration of the electronic structure of Si⁴⁺ and C⁴⁺ demonstrates that the outer shells of both atoms have identical electron occupation, that is, Si^{4+} $(3s^23p^2)$ and C^{4+} $(2s^22p^2)$, and hence similar bonding characteristics might be expected. However, the differing electronegativities of Si and C, 1.9 and 2.6 respectively (Pauling 1960), result in Si-O bonds that are less polarized than C-O bonds, with a 50% ionic character and localized charge distribution on oxygen atoms. The small ionic radius Si⁴⁺ of 0.34 dictates tetrahedral coordination with oxygen, Si⁴⁺ readily adopts sp³ hybrid covalent bonds, whereas C^{4+} is less restricted by the requirements of close packing and adopts an sp^2 hybridization in order to reduce columbic interaction of the oxygen atoms. In both C4+ and Si4+ the adoption of hybrid bonding orbitals is facilitated by excitation of an electron from an s orbital to occupy an empty p orbital. A consequence of the sp^2 hybridization of the carbonate ion is the formation of sp^2s bonds between C and O and the formation of two pp bonds (Fig. 1) above and below the plane of the molecule by interaction of C and O p-orbitals. Not only does the presence of a pp bond result in a double bond, shared over the three C-O bonds, but it also leaves only lone pair p orbital per oxygen orientated in the plane of the molecule. Hence, unlike SiO₄⁴⁻ tetrahedra, the CO₃²⁻ trigonal group has no unpaired orbitals available for covalent bonding, and is hence, unable to polymerize.

Cation electronegativity (χ)

The dissociation temperatures of crystalline unary carbonates indicate that metal cations exert an important control on carbonate melt structure since they control the stability of the carbonate ion. Carbonate dissociation temperatures decrease with increasing electronegativity

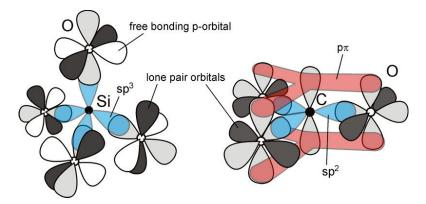


Figure 1. Showing the electronic configurations and molecular bonding of SiO₄ and CO₃.

 (χ) of the metal cation for any particular polytype (Fig. 2; Weast 1972). Since χ relates to the ability of an atom to attract electrons, the variation in dissociation temperatures of crystalline carbonates with χ suggests that intra-molecular bond strengths are moderated by charge delocalization on CO_3^{2-} molecules due to the influence of nearby metal cations. Similar control by metal composition on CO_3^{2-} intra-molecular bond strengths within carbonate melts will be an important control on dissociation reactions that determine the abundance of carbonate ions available for complexation with metal cations (Genge 1994).

Different dissociation temperature- χ trends are observed for carbonates with different structures. Aragonite structure carbonates with 8-fold coordinated metal cations have higher dissociation temperatures than 6-fold coordinated calcite structure carbonates. The dependence of C-O bond strength on metal cation site coordination suggests that carbonate melt structure is likely to be as important in the dissociation of carbonate ions as composition. Transition metal carbonates have higher dissociation temperatures than predicted by χ of their metal cations, indicating that delocalization of intra-molecular bonding electrons is not the only control on carbonate dissociation (Fig. 2). Transition metals, however, are capable of coordinate bonding with carbonate ions, utilizing the lone pair orbitals of the carbonate ion to donate electrons to empty metal ligands. Coordinate bonding results in charge redistribution that will reduce delocalization of electrons from carbonate ion molecular orbitals, resulting in increased bond

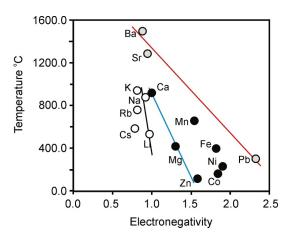


Figure 2. Showing the dissociation temperatures of crystalline carbonates at 1 atm compared with the electronegativity of metal cations.

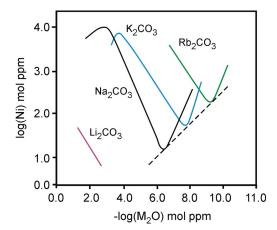


Figure 3. The solubility of NiO in unary alkali carbonate melts. After Orfield and Shores (1989).

strengths and greater carbonate stability. Carbonate ion dissociation is thus very important in the nature of speciation of components within carbonate melts.

Speciation

The solubility of metal oxides in carbonate melts can provide constraints on carbonate melt structure, and several studies have been performed on alkali carbonates at atmospheric pressure for use in molten carbonate fuel cells (MCFCs) focused on transition elements/oxides like NiO (Orfield and Shores 1988, 1989) and alkaline earth metal ceramics (Lessing et al. 1988). Solubility experiments for transition and alkaline earths in alkaline carbonate melts

show solution as basic oxides or acid carbonate complexes (Fig. 3). Basic dissolution occurs at low abundances of the added metal oxide while carbonate dissolution is dominant at higher abundances. Illustrative reaction mechanisms for dissolution of NiO are shown below:

Basic Acid

$$NiO + O^{2-} = NiO_2^{2-}$$
 $NiO + CO_3^{2-} = NiCO_3 + O^{2-}$
 $NiO + CO_3^{2-} = NiO_2^{2-} + CO_2$ $NiO + 2CO_3^{2-} = Ni(CO_3)^{2-} + O^{2-}$

Further details of speciation related to dissolution mechanisms in alkaline carbonate melts like Na_2CO_3 are provided by Orfield and Shores (1988), while Doyon et al. (1987) show that dependence on carbonate activity within the melt, oxygen fugacity, and partial pressure of CO_2 will also be important factors in controlling the speciation of metals. Orfield and Shore (1989) report experimentally derived NiO solubility in binary Na_2CO_3 - K_2CO_3 melts, which exhibits significant divergences from ideal mixing behavior, and they provide additional data for Rb_2CO_3 and K_2CO_3 melts (Fig. 3).

Studies of MCFCs show that water can influence carbonate melt structure through coupled reactions with carbonate ions (Lu and Selman 1989) with a wide range of possible reactions prevalent under different oxygen fugacity and partial pressure of CO₂:

$$CO_3^{2-} + H_2O = CO_2 + 2OH^-$$

 $OH^- + CO_2 = CO_3^{2-} + H^+$
 $3H_2 + CO = CH_4 + H_2O$

The solubility of species in competition with ${\rm CO_3}^{2-}$ for metal cations, for example P, which in silicate melts is stabilized by divalent cations (Mysen et al. 1981) or OH⁻ are likely to decrease with increasing metal-carbonate complexation. Experimental studies on P solubility in ${\rm CaCO_3}$ melts (Baker and Wyllie 1992) demonstrate that solubility is reduced with increasing partial pressure of ${\rm CO_2}$ and decreasing temperature, consistent with increased formation of metal-carbonate associations in the melt (Genge et al. 1995b). The solubility of cations and molecular species within carbonate melts imply that these are present either as complexes with carbonate ions or as oxide and hydrate complexes, but the solubility data do not provide constraints on the sites or degree of order of these structural components.

Carbonate glasses

Two carbonate melt systems are known to quench to glasses at 0.1 GPa under laboratory conditions: (1) MgCO₃-K₂CO₃ (Faile et al. 1963; Ragone et al. 1966) and (2) La(OH)₃-Ca(OH)₂-CaCO₃-CaF₂-BaSO₄ (Jones and Wyllie 1983) and provide a means of investigating melt structure directly by spectroscopy. The phase relations of both systems are shown in (Fig. 4). Glass is a supercooled liquid and forms by cooling through the glass transition, a second order phase transition during which the translational and vibrational motions of molecular groups become restricted. Crucial in the formation of glasses is their failure to crystallize during cooling below the liquidus/solidus; thus high viscosity melts and those with low melting temperatures are most likely to form glasses due to the dependence of both crystallization and nucleation on diffusion (Turnbull 1956). The majority of glasses, therefore, form from melts with network structures, such as silicate melts, in which covalently bonded polymers resist rearrangement. Although both carbonate systems that form glass have low eutectic temperatures, they are likely to have low melt viscosities (Dobson et al. 1996). Glass formation in these systems is also not restricted only to low temperature melts. The formation of these carbonate glasses from ionic liquids is, therefore, anomalous and implies that an extended structural association occurs between molecular component groups. Infrared and Raman spectra of carbonate glasses (Genge et al. 1995a) indicate at least two structural populations of CO₃²⁻ (Fig. 5, Table 2); one vibrational frequency like common 6-fold coordinated carbonate, and a highly asymmetric site with large vibrational splitting of its v_3 mode. The existence of two general structural populations of carbonate ion in the glasses may correspond to a flexible pseudo-network structure where alkaline earth elements (Ca and Mg) act as bridging cations linking carbonate groups by ionic bonds and having similar coordination to equivalent crystalline carbonates, while other components, such as K, act as network modifiers that support ring-structures within the flexible network (Genge et al. 1995b). The structure of carbonate melts is, therefore, envisaged as a network of metalcarbonate complexes held open by modifying species. In this context asymmetric carbonate sites were suggested to represent carbonate ions with non-bridging oxygen atoms without first neighbor bridging cations.

The spectral activity of the O-H stretching region within hydrous La-bearing glasses furthermore suggests that water exists both as molecular H_2O and OH, interacting variably with carbonate ions and as metal complexes occupying relatively high symmetry sites in these glasses. The presence of bicarbonate groups, however, is prohibited by the absence of their character-

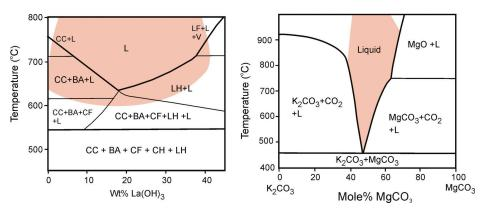
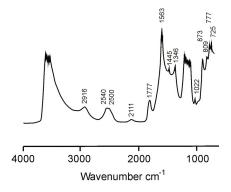


Figure 4. Phase relations in La(OH)₃-Ca(OH)₂-CaCO₃-CaF₂-BaSO₄ and MgCO₃-K₂CO₃ glass forming systems showing regions of melt which quench to glass (shaded areas). Abbreviations: CC-calcite, BA-barites, CF-fluorite, LH - lanthanum hydroxide, L - liquid. After Jones and Wyllie (1986) and Dobson (1995).



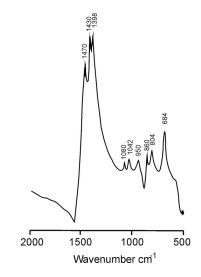


Figure 5. Background subtracted infrared reflectance spectra of La-bearing (upper) and Mg-K carbonate glass (lower); (Genge et al. 1995a).

istic O-H stretching frequencies. The absence of a molecular CO_2 v_3 stretching mode from the infrared spectra of both carbonate glasses suggests, by comparison with IR spectra for silicate melts (Fine and Stolper 1986) very low concentrations of CO_2 in carbonate melts. In summary, IR and Raman spectroscopy of carbonate glasses, implies that for these restricted compositions, the carbonate melt structure comprises metal-carbonate complexes where a transient pseudo-network of ring structures with interstitial spaces occupied by modifying species and molecular groups (Genge et al. 1995b).

Atomic simulation of carbonates

Molecular dynamics simulations (MDS) of CaCO₃ from atmospheric pressure to 11.5 GPa (Genge et al. 1995b) suggest that CaCO₃ melts have the closest similarity to calcite structures, rather than aragonite, with similar bond lengths (Table 3) and broadly 6-fold Ca coordination (Table 4). The presence of second-nearest neighbor peaks, however, in particular for Ca-O and C-C suggest a degree of medium-range order consistent with associative metal-carbonate complexes (Fig. 6). Snapshots of melt structure (Fig. 7) indicate the occurrence of local density fluctuations, relating to spatial associations of carbonate groups and metal cations. The results of atomic simulations of CaCO₃ liquids are, therefore, broadly compatible with the implications of infra-red studies of carbonate glasses since they exhibit carbonate ions linked into a flexible network by ionic bonding to metal cations.

CARBONATITES

Understanding the geological context of carbonatites observed as volcanic products and magmatic rocks now at Earth's surface should not only consider their connections with other families of carbon-bearing igneous rocks like nephelinites, melilitites, and kimberlites, but also the direct evidence provided by experiments on their synthetic counterparts as carbonate melts. This section summarizes the current status of carbonatites.

Carbonatites are commonly defined as magmatic rocks with high modal abundance of carbonate minerals (>50 wt%) and geochemistry typified by high abundances of Sr, Ba, P and the light rare-earth elements (LREE) (Nelson et al. 1988). They have been subdivided (Fig. 8) on the basis of their dominant modal carbonate mineral, such as calcite-, or dolomite-carbonatites and on their corresponding major element geochemistry with Mg-, Ca, Fe- and REE-carbonatites (Woolley 1982; Le Bas 1987; Woolley and Kempe 1989). In parallel, a process-related classification would divide them into two groups: *primary carbonatites* and

Table 2. Infra-red absorption, reflectance and Raman frequencies with band assignments from carbonate glasses in cm⁻¹ (Sharma and Simons 1980; Genge et al. 1995a). Symbols relate to the form of the band s-shoulder, b-broad, i-intense, w-weak.

La(OH) ₃ -Ca(OH) ₂ -CaCO ₃ -CaF ₂ -BaSO ₄ Glass						
Raman	Reflectance	Absorption	Assignment			
623(w)			CO ₃ u ₄ out of plane bend			
690 (w)						
722 (w)	725 (w)					
	777 (w)					
	809 (w)					
870 (w)	873 (i)		CO ₃ u ₂ in plane bend			
999 (i)	1022 (w)	999 (i)	CO ₃ u ₃ stretch			
1123 (w)			SO ₄ stretch			
1300 (w)	1346 (i)		CO ₃ u ₃ stretch			
1437 (i)						
1452 (s)						
1508 (w)						
1570 (b)	1563 (i)					
	1777 (i)	1770 (i)	$2u_2$ or u_1+u_4			
1945 (i)						
2211 (i)	2111 (w)	2130 (w)	u_1+u_2			
2521 (i)	2500 (w)	2504 (i)	u_1+u_3			
	2540 (w)	2549 (i)				
2929 (i)	2916 (w)	2920 (i)	$2u_3$			
3100 (b)			O-H stretch			
` '	3550 (b)	3550 (b)				

MgCO₃-K₂CO₃ Glass Raman Reflectance Absorption Assignment 684 (i) 690 (w) 621 (w) 720 (w) 804 (w) 690 (w) CO₃ u₄ out of plane bend 724 (w) 804 (i) 860 (w) 872 (w) CO₃ u₂ in plane bend 950 (w) 1053 (i) 1042 (i) 1060 (i) CO3 u1 stretch 1072 (i) 1080 (s) 1075 (s) 1387 (w) 1398 (s) CO3 u3 stretch 1447 (i) 1430 (i) 1470 (s) 1525 (w) 1745 (s) $2u_2$ or u_1+u_4 2455 (w) u_1+u_3 2560 (w) O-H stretch 3100 (b)

carbothermal residua (Mitchell 2005). In this scheme, primary carbonatites can be further divided into groups of magmatic carbonatites associated with nephelinite, melilitite, kimberlite, and specific mantle-derived silicate magmas, formed by partial melting, whereas carbothermal residua carbonatites form as low-temperature fluids rich in CO₂, H₂O, and fluorine.

i-j	CaCO ₃ melt	Calcite	Aragonite
0-0	0.2434	0.2251	0.2102
O-O(1)	0.3200	0.3210	0.3320
O-C	0.1364	0.1310	0.1276
O-Ca	0.2327	0.2320	0.2401
C-Ca	0.3424	0.3202	0.2953
C-C	0.2541	0.4002	0.2844
Ca-Ca	0.4173	0.4043	0.3902

Table 3. Atomic separations (in nm) for simulated CaCO₃ melt at 1600 K and 0.06 GPa, and simulated crystalline polymorphs.

Table 4. First-neighbor coordination numbers for CaCO₃ melts simulated at 1700 K at different simulated pressures.

Pressure (GPa)	0.067	3.27	11.56
Density (Kg m ⁻³)	2090	2500	3000
0-0	2.912	3.157	4.848
O-C	2.826	2.853	2.544
O-Ca	5.128	5.316	6.320
C-Ca	1.433	1.410	1.911
C-C	5.434	5.420	5.006
Ca-Ca	6.310	6.210	6.102

Occurrence of carbonatites

Tectonic setting of carbonatites. Primarily, carbonatites are located within stable, intraplate settings, over half of which are in Africa, often occurring in peripheral regions to orogenic belts showing an apparent link to orogenic events or plate separation (Garson et al. 1984; Le Bas 1987; Bell 1989; Veizer et al. 1992). Carbonatite concentrations are also associated with topographic swells up to 1000 km across (Le Bas 1971; Srivastava et al. 1995). The occurrence of carbonatites in continental crust has perpetuated interpretation of their geochemistry in terms of a genetic connection (Bell and Blenkinsop 1987) and they have also been variously related to mantle plumes and large igneous provinces (LIPs); for thematic reviews see Gwalani et al (2010). A recent survey of the most complete world database shows striking lithological control with repeated activation of old carbonatites in Archaean-aged crust. This distribution precludes a direct link with mantle plumes and favors a fundamental link to the same underlying mantle source of carbon, which manifests in kimberlites (Woolley and Bailey 2012). The surface manifestation of carbonatites may belie their distribution in the underlying mantle, where some of their extreme physical properties, such as very high conductivity (Fig. 9) make them sensitive to remote geophysical testing (Gaillard et al. 2008). Understanding their deep origins must explain the growing number of carbonatites reported from unconventional tectonic associations, i.e., not continental rifts, but including oceanic islands, ophiolites, shear zones, deep subduction zones (Woolley 1991; Coltorti et al. 1999; Moine et al. 2004a; Rajesh and Arai 2006; Walter et al. 2008; Nasir 2011) and even connections to ultra-high pressure (UHP) metamorphic terranes (Attoh and Nude 2008).

Carbonatites overlying oceanic lithosphere are rare (Silva et al. 1981; Kogarko 1993; Hoernle et al. 2002; Jørgensen and Holm 2002), but discovery of carbonatite melt as interstitial

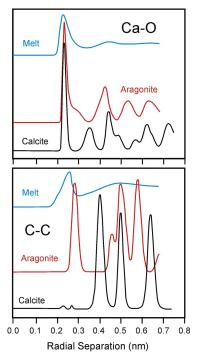


Figure 6. Showing radial distributions for CaCO₃ melt, calcite and aragonite from MDS simulations (Genge et al. 1995b).

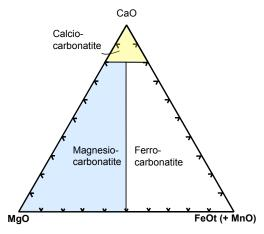


Figure 8. Carbonatite classification diagram; redrawn after (Woolley and Kempe 1989). Note: ferrocarbonatite can also be rich in REE.

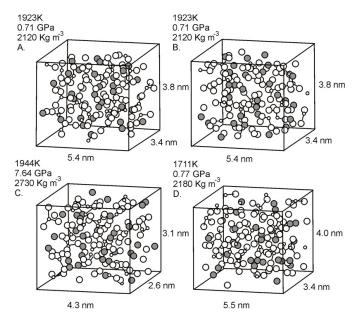


Figure 7. Showing snapshots of simulated carbonate melt structure (Genge et al. 1995b).

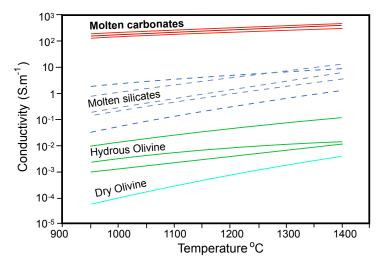


Figure 9. Electrical conductivity versus temperature shows very high values for molten carbonates compared with molten silicates, hydrous olivine and dry olivine mineral phases stable in the mantle as a function of temperature. Drawn after Gaillard et al. (2008). See also Sifre and Gaillard (2012).

pockets within dunite xenoliths from the Kerguelen Archipelago (Moine et al. 2004b) indicates that oceanic carbonatites may be more widespread. Geographical areas of carbonatitic activity are often very long-lived and, where unrelated to the migration of mantle plumes, a direct relationship with underlying lithosphere is likely (Genge 1994; Woolley and Bailey 2012), yet others are thought to be related to deep mantle plumes, for example Kola Peninsula (Marty et al. 1998), Canary Islands (Widom et al. 1999), Cape Verde Islands (Holm et al. 2006), Brazil (Toyoda et al. 1994), Deccan Traps (Simonetti et al. 1998), and Greenland (Larsen and Rex 1992). New regions with carbonatites are still being discovered, for example in the Middle East including Saudi Arabia, United Arab Emirates, and ophiolite-related carbonatite in Oman (Woolley 1991). A remarkable series of books dedicated to reviewing the systematic geographical distribution with individual maps of all carbonatites sourced from thousands of references, is provided by Woolley and has been used to publish a comprehensive global map and database of all known carbonatites (Woolley and Kjarsgaard 2008a).

Temporal distribution of carbonatites. Globally from just 56 known in 1987 (Fig. 10), there are now ~527 carbonatite occurrences, of which 49 are extrusive, ranging in age from Archaean to present (Woolley and Church 2005; Woolley and Kjarsgaard 2008a). The most commonly reported oldest dated carbonatite and associated silicate rocks are from Phalaborwa carbonatite in South Africa at 2063 to 2013 Ma (Masaki et al. 2005) and Siilinjarvi, Finland circa 2047 million years old (Puustinen 1972; Woolley and Kempe 1989). The Siilinjarvi age is typical, and based upon K-Ar dates of 1790±30 to 2030±30 Ma on phlogopite, 2530±45 Ma on richterite, and 2260±42 Ma on actinolite (Puustinen 1972), as well as 1850±40 Ma and 2280±40 Ma on phlogopite and richterite respectively from the main carbonatite. However, older ages are also discussed for Siilinjarvi, with reports of U-Pb dating of zircon from sövite indicating an age of 2580±200 Ma (Patchett et al. 1982) along with unpublished Sm-Nd data supporting an age of 2600 Ma (Basu et al. 1984).

Of the known extrusive carbonatites, 41 are calcio-carbonatites, 7 are dolomitic carbonatites, and only one extrusive carbonatite is alkaline natrocarbonatite (Woolley and Church 2005). Carbonatites tend not to occur as single rock units but rather as a suite in association with

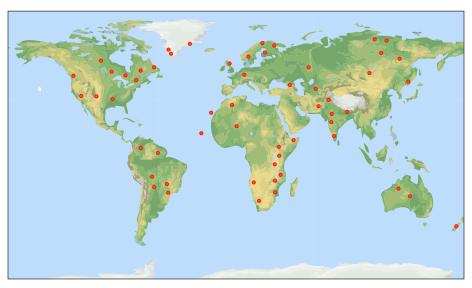


Figure 10. Global distribution of carbonatites from Le Bas (1987); this early compilation shows 56 carbonatites distributed across all continents, but mostly associated with continental modern and ancient rifting. In just over 25 years the number has transformed to over 500 today, culminating in a new metabase called "Carbonatite occurrences of the world: map and database" compiled by Woolley and Kjarsgaard (2008a), which is held at the Site of the Natural Resources in Canada, and is free to access at http://geoscan.ess.nrcan.gc.ca/starweb/geoscan/servlet.starweb.

alkaline silicate rocks, including a wide variety of ultramafic to felsic silicate igneous rocks from dunites to syenites, as in the Siberian Massif (Egorov 1970; Kogarko and Zartman 2007; Vladykin 2009), with only ~20% of carbonatites occurring without associated silicate rocks (Woolley and Kjarsgaard 2008a).

Despite the occurrence of carbonatites throughout the majority of geological periods since the Archean, their increase in frequency with decreasing age, and episodic clustering of activity, has led to the suggestion that conditions required for carbonatite formation are becoming more widespread (Woolley 1989). Alternatively Veizer et al (1992) argue that the apparent increase is a preservation artifact, with crustal erosion and preferential recycling of orogenic-related carbonatites, with a geodynamic half-life of carbonatite bodies close to ~445 m.y. Carbonatite rocks (orogenic and anorogenic) are relatively easily weathered in comparison to silicate rocks, so bias towards young ages in the geological record might be expected. However the argument for carbonatite age bias due to preservation presented by Viezer et al (1992) has been further debated through the consideration that cratonic material in which carbonatites are concentrated and not readily subducted; therefore, the backward projection through Precambrian time of the modern pace of recycling by subduction is not valid. Instead, Woolley and Bailey (2012) argue that the concentration of carbonatite material in late Archean cratonic regions is the result of re-opening and use of pre-existing lesions during plate movements. This activity is thought to occur in episodes, with some areas showing up to five events, with gaps of millions of years between episodes.

Geochemistry of carbonatites

Carbonatites occur as intrusive, extrusive and hydrothermal or replacement bodies that contain more than 50 vol% primary igneous carbonate minerals derived from carbonate magma (Streckeisen 1980) and with less than 20% SiO₂ (Le Maitre 2002). A summary classification

is provided in Table 5 (Woolley and Kempe 1989; Le Maitre 2002). The category of REEcarbonatites have no formal definition, and they can be associated with variable Ca:Mg:Fe carbonatites and widely varying grain sizes and textures from fine-grained (Bayan Obo, Inner Mongolia, China), to pegmatitic (Kangankunde, Malawi), and porphyritic (Mountain Pass, California). Their modal REE-minerals may contribute notable colors in hand specimen either yellow, caused by bastnasite, synchisite, and REE-fluocarbonates, or vivid green, caused by monazite and REE phosphates (Wall and Mariano 1996). We suggest a whole-rock value of >1% RE₂O₃ as a working definition of REE carbonatite. Higher values (>5%) have been used by some mining geologists (Castor 2008); however, these deposits are often also rich in iron and thus have been termed ferrocarbonatite. The field relations of REE carbonatites and their association with elevated Th and U suggest primary mechanisms of crystal fractionation of carbonatite magma associated with secondary enrichment by volatile-rich metasomatic fluids (Le Bas et al. 2007; Yang et al. 2011), although relationships with alkaline silicate rocks may need further study as in the case of Mountain Pass (Castor 2008). Their residual magmatic nature is supported by experiments in mixed Ca-Ba-Sr-REE carbonate systems, which show the persistence of melts at low crustal pressures to very low-temperatures (Jones and Wyllie 1983, 1986; Wyllie et al. 1996).

Major element signatures. Carbonatites have high abundances of Sr, Ba, P, and light rare earth elements (LREEs), often > 3 orders of magnitude higher than those of chondritic meteorites or bulk Earth, and show a negative Zr and Hf anomaly (Nelson et al. 1988). Their chemical composition makes them powerful chemical probes for understanding the mantle, because the effects of crustal contamination are minimized. The average chemical compositions for carbonatite (Bell 1989) show that concentrations of Si, Ti, Mn, Ba, Fe, and F increase through the series calciocarbonatites – magnesiocarbonatites – ferrocarbonatites, but this sequence is unlikely to represent a simple crystal fractionation series (Gaspar and Wyllie 1984; Le Bas 1987). Al, Na, K, Sr, and P are variable throughout the carbonatite divisions (Table 6), with the exception of natrocarbonatite, which is dominated by Na₂O and K₂O.

Natrocarbonatite contains up to \sim 40 wt% (Na₂O+K₂O) with very low SiO₂, TiO₂, and Al₂O₃, high amounts of CaO and CO₂, and considerable BaO, SrO, P₂O₅, SO₃, Cl, F, and MnO in comparison to silicate igneous rocks (Ridley and Dawson 1975). Natrocarbonatite lavas erupted during the last \sim 50 years (especially in 1960-1966, 1988-1993, and 2006-2008) have similar compositions and their detailed geology and regional context are comprehensively reviewed in a monograph by Dawson (2008).

Table 5. Carbonatite nomenclature extended here from (Woolley and Kempe 1989)* to include Rare Earth (RE)-carbonatite and natrocarbonatite; FeO^T is total iron, $RE_2O_3 = total$ REE oxides.

Class	Sub-division	Chemical Characteristic
Calciocarbonatite*	Sövite (coarse-grained); Alvikite (medium-to fine- grained)	CaO/(CaO+FeO+MgO > 0.80
Dolomite carbonatite	Beforsite	(Ca,Mg)-rich
Ferrocarbonatite*	_	$(FeO^T + MnO) > MgO$
Magnesiocarbonatite*	_	MgO > (FeO + MnO)
Rare earth carbonatite	Variable grain sizes modal REE minerals	$RE_2O_3 > 1\%$ wt
Natrocarbonatite	Lava at Oldoinyo Lengai volcano	$(Na_2O + K_2O) > (CaO+MgO+FeO)$

	1	2	3	4	5	6	7
SiO ₂	0.05	0.88	0.16	6.12	3.24	0.83	_
TiO_2	0.01	0.18	0.07	0.68	0.00	0.07	_
Al_2O_3	0.11	0.37	0.17	1.31	0.20	0.65	_
Fe_2O_3	0.41	2.62	4.04	7.55	11.50	11.00	_
MnO	0.48	0.39	0.41	0.75	5.18	5.53	1.56
MgO	0.48	0.31	0.67	12.75	10.74	0.36	19.0
CaO	14.43	53.60	51.20	29.03	25.85	43.60	28.8
Na ₂ O	33.89	0.09	0.25	0.14	_	0.05	_
K_2O	8.39	0.03	0.01	0.79	_	0.06	_
P_2O_5	0.93	3.18	1.52	2.66	1.27	0.42	_
CO_2	30.53	38.38	39.50	37.03	32.62	30.42	_
F	2.71	0.06	_	0.09	_	_	_
Cl	3.81	Trace	_	_	_	_	_
SO_3	2.88	_	_	0.89	0.49	_	_
SrO	1.35	0.23	0.10	0.01	0.73	0.07	1.10
BaO	1.26	0.08	0.17	0.11	2.48	>4.0	_
REE	0.1	0.05	0.3	_	2.82	1.5	

Table 6. Major element compositions of carbonatites (wt%).

Notes: Analyses 1-6 from Humphreys et al. (2010) and Le Bas (1987). Analysis 7 from Bailey (1989). 1. Natrocarbonatite from Oldoinyo Lengai; 2. Sövite dyke from Tundulu, Malawi; 3. Alvikite cone sheet, Homa Mountain, Western Kenya; 4. Berforsite (dolomite carbonatite) dyke, Alnö, Sweden; 5. Ferrocarbonatite with high Mg, Kangankunde, Malawi; 6. Ferrocarbonatite (low Mg), Homa Mountain, Western Kenya; 7. Magnesio-carbonatite, Rufunsa, Zambia.

Trace elements. Several "trace" elements achieve major levels in carbonatites. Steep light rare-earth element (LREE)-enriched patterns are typical (Fig. 11) and can occur as modal REE-minerals attractive for economic mining. Through the series of carbonatites from magnesiocarbonatites and calciocarbonatites to ferrocarbonatites, trace elements such as Co, Cr, Ni, and V decrease whereas the REE are most abundant in ferrocarbonatites and REE-carbonatites, often accompanied by U and Th. Few experiments have determined quantitative element partitioning in carbonate melts, but data exist for Zr, REE, and P (Jones and Wyllie 1983, 1986; Woolley and Kempe 1989; Jones et al. 1995b; Klemme and Meyer 2003; Wall and Zaitsev 2004; Ruberti et al. 2008; Xu et al. 2010). Natrocarbonatite lava contains high concentrations of LREEs with La/Yb and U/Th ratios being amongst the highest of all terrestrial lavas (Dawson 2008, and references therein).

Local chemical variations occur within the natrocarbonatites, with aphyric, phenocryst-poor lavas having a more fractionated pattern with enrichments in Mn, Mg, Fe, V, Ba, Rb, Nb, Y, and several volatile species in comparison to phenocryst-rich lavas and water contents are low (Keller and Krafft 1990). The 1993 natrocarbonatite lavas of Oldoinyo Lengai in Tanzania are particularly enriched in Ba, Cs, K, Mo, U, and LREEs relative to primitive mantle with slight variation between the lava types, i.e., spheroid-free or spheroid-bearing (Simonetti et al. 1997). Natrocarbonatite lava can have Ba/Sr > 0.7, which is the inverse to most primary calcite carbonatites, and Au contents are anomalously higher than continental crust. Natrocarbonatite also occurs as quenched melt in pyroclastic eruptions typified by proximal lapilli beds and tuffs (Church and Jones 1994) and natrocarbonatite tephra may have occurred at other volcanoes in the East African Rift, although there is controversy about whether such ash extends to the area of early hominid footprints at Laetoli (Hay 1983; Barker and Milliken 2008).

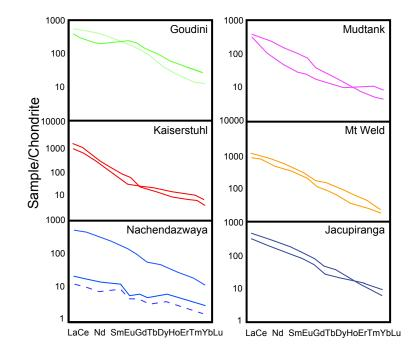


Figure 11. Typical chondrite-normalized REE concentrations of carbonatites from Goudini, Limpopo; Kaiserstuhl, Germany; Nachendazwaya, Tanzania; Mudtank and Mt Weld, Australia; Jacupiranga, Brazil, drafted after (Nelson et al. 1988) and see also (Lottermoser 1990; Currie et al. 1992; Huang et al. 1995; Verwoerd 2008). Notice the prominent light-REE enriched patterns, and absence of significant anomalies for Europium, consistent with mantle origins.

Carbonatite mineral deposits

Carbonatites contain minerals enriched in several key elements of immense economic interest, which include the REE ("strategic metals") niobium, uranium, and tantalum, and to a lesser extent, iron, copper, phosphorus, fluorite, barite, platinum group elements, silver, and gold (Richardson and Birkett 1996; Hornig-Kjarsgaard 1998). Political and economic aspects of their sustainability as producers of REE have recently been re-evaluated (Franks 2011) and currently hinge on large-scale REE carbonatite mineralization of the large Bayan Obo deposit in China (Le Bas et al. 1992, 2007; Smith and Henderson 2000; Yang et al. 2011), with high prices driving resource exploration in some countries such as Malawai (e.g., Kangankunde, AR Woolley, personal communication 2012). Carbonatites have been considered to host the majority of the world's niobium, with up to 10% of the western world's niobium once sourced from Niobec mine in the Oka carbonatite, Quebec (Scales 1989), where extreme compositional variation of pyrochlore group minerals may have been caused by magma mixing (Zurevinski and Mitchell 2004).

Table 7 shows data for significant carbonatite mineral deposits showing their potential, including estimated reserves and grades, chemical affinity and mineralogy, for both primary magmatic and secondary metasomatic deposits (Richardson and Birkett 1996). Secondary enrichment is often a result of remobilization of Nb and REEs by hydrothermal or carbothermal fluids enriched in F and CO₂ (Le Bas 1987; Smith and Henderson 2000; Fan et al. 2005). The REE-enriched nature of carbonatites has been linked to the preferential transport of REE by molecular CO₃ complexes in the melt during immiscible separation between coexisting silicate

Table 7. Mined carbonatite deposits with reserves (Megatons) and grade of interest for REE, Nb, CaF_2 (fluorite) and P_2O_5 (as phosphate minerals); for a comprehensive review of ore grades and tonnages for market conditions in the mid 1990's see Richardson and Birkett (1996).

Reserve and Grade	Comments
112.7 Mt at 0.44% Nb ₂ O ₅ 23.8 Mt at 0.2-0.5% REO	Hydrothermal REE mineralization especially pyrochlore
600 Mt at 7% P ₂ O ₅ 286 at 0.69% Cu 2.16 Mt REO	Banded carbonatite contains Cu sulfides, magnetite and baddeleyite.
37 Mt at 6% REO; 1 Mt at 0.1% Nb	Largest mined REE deposit
11.6 Mt at 30% CaF ₂	Ore associated with fenite units between carbonatite and country rock
113 Mt at 0.3% Nb ₂ O ₅	Disseminated pyrochlore, apatite, magnetite in sövite plug.
	112.7 Mt at 0.44% Nb ₂ O ₅ 23.8 Mt at 0.2-0.5% REO 600 Mt at 7% P ₂ O ₅ 286 at 0.69% Cu 2.16 Mt REO 37 Mt at 6% REO; 1 Mt at 0.1% Nb 11.6 Mt at 30% CaF ₂

^{*} Alternate spelling for Phalaborwa is Palabora.

and carbonate melts, resulting in an increased La/Lu ratio in the carbonatite relative to silicate melt (Cullers and Medaris 1977).

Isotopic signatures of carbonatites

Radiogenic isotope ratios. Although carbonatites are volumetrically insignificant compared with silicate igneous rocks, their widespread distribution on most continents coupled with their variation in age provides constraints on the evolution of the sub-continental mantle through time. Young carbonatites share significant isotopic similarities with young oceanic island basalts (OIB; Bell and Tilton 2001). Thus, alkaline silicate magmas and carbonatites in the important East African Rift, including the active carbonatite volcano Oldoinyo Lengai, lie close to the mixing line HIMU-EM1 (Fig. 12) identified in OIB. This mixing may represent either a lithospheric or a deeper mantle sub-lithospheric signature related to a mantle plume (Bell et al. 1998; Bell and Tilton 2001). In general carbonatites contain very low concentrations of Pb, far below crustal levels, offering a clear distinction from crustal carbonates. Their Pb isotopic compositions are not contaminated by crust, and can be used to probe the isotope geochemical signature of unseen deep carbon mantle reservoirs.

A linear array for covariation of Nd-Sr isotope data (Table 8) lies on the East African Carbonatite Line (EACL) and has often been thought to show binary mixing between the mantle reservoirs of HIMU (high ²³⁸U/²⁰⁴Pb thought to be the results of recycled ancient, altered oceanic crust) and EM1 ("enriched mantle 1," caused by the recycling of continental crust or lithosphere; Kalt et al. 1997). However, young carbonatites from the central Italian rift (Stoppa and Principe 1998; Stoppa et al. 2005, 2009) and Mesozoic carbonatites from Shandong China (Fig. 13) have much higher ⁸⁷Sr/⁸⁶Sr interpreted to reflect the controlling influence of metasomatized lithospheric mantle (Ying et al. 2004; Woolley and Bailey 2012).

Stable isotope ratios. Early studies of carbon and oxygen isotope ratios of carbonatites focused on coarse-grained intrusive carbonatites associated with alkaline silicate rocks in western Germany; Alnö, Sweden; and Colorado, USA, to define *primary igneous carbonatite* (Taylor et al. 1967) reproduced in Figure 14. By observing the origins of divergent trends in oxygen isotopes affected by secondary fluid/hydrothermal alteration, a common origin could be defined. Thus, the co-variation of carbon and oxygen isotopes were used to define the "box" in the range δ^{13} C -3.1 to -7.7 and δ^{18} O +5.3 to +8.4 for *primary igneous carbonatite*.

Russia

Complex	⁸⁷ Sr / ⁸⁶ Sr	143 Nd / 144 Nd	Reference
Oldoinyo Lengai, Tanzania	0.70437-0.70445	0.51259-0.51263	(Bell and Dawson 1995)
Homa Bay, Kenya	0.70502	0.51244	(Bell and Blenkinsop 1987)
Panda Hill, Tanzania	0.70423	0.51249	(Bell and Blenkinsop 1987; Bell and Dawson 1995)
Igaliko, Greenland	0.70267-0.70380	0.51191-0.51206	(Pearce and Leng 1996)
Laiwa-Zibo, China	0.7095-0.7106	0.51155-0.51174	(Ying et al. 2004)
Il'mensky-Vishnevogorsky,	0.70356-0.70470	0.51190-0.51231	(Nedosekova et al. 2009)

Table 8. Range of Sr and Nd isotope ratios for all rock units found at Oldoinyo Lengai natrocarbonatite volcano, and a range of carbonatite complexes with indicative key references.

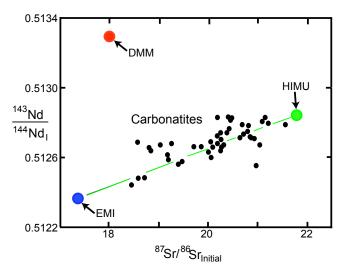


Figure 12. Isotopic covariation of Nd and Sr isotopes for geologically young carbonatites, plotted as ¹⁴³Nd/¹⁴⁴Nd Initial versus ⁸⁷Sr/⁸⁶Sr Initial, including positions of end member isotope reservoirs known as HIMU, DMM and EMI. After Bell and Tilton (2001). See also Bell and Blenkinsop (1987).

Subsequent studies of carbonatites show these features to be global in nature (Pineau et al. 1973; Suwa et al. 1975; Horstmann and Verwoerd 1997) including a more restricted range for fresh natrocarbonatite: δ^{13} C -6.3 to -7.1 and δ^{18} O +5.8 to +6.7 (Keller and Hoefs 1995; Zaitsev and Keller 2006). Natrocarbonatite undergoes atmospheric alteration towards heavier isotopes (Deines 1989) with δ^{18} O rapidly increasing to $\sim +24\%$ and δ^{13} C values changing less to -1.5% (Keller and Zaitsev 2006; Zaitsev and Keller 2006). Scarce representatives of apparent "oceanic" carbonatites from La Palma and Fuerteventura (Canary Islands, Spain), have δ^{18} O of +13% and appear to have been overprinted by fluid alteration (Hoernle et al. 2002; Demény et al. 2008). The role of isotope fractionation has often been neglected, but this can have a major influence on deep-carbon systems in general, including carbonate melts and carbonatites. Isotope fractionation has been considered to be a significant process in (mantle) carbonate systems (Deines 1968, 1970, 2004) and early experiments to 3 GPa showed C isotope fractionation between CO₂ vapor and carbonate melt (Mattey et al. 1990). Mass-independent fractionation of oxygen isotopes is also known from thermal decomposition of carbonates

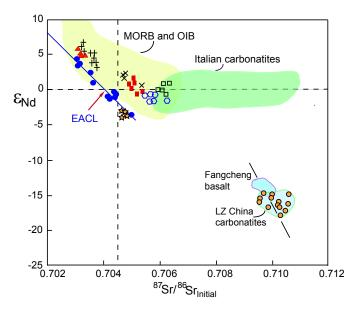


Figure 13. Covariation of Nd and Sr isotopes for carbonatites: global data set shows 3 primary fields (after Ying et al. 2004): (1) proximity to the EACL = East Africa Carbonatite Line (Bell and Blenkinsop 1987) (2) locus for extension to high Sr for Italian carbonatites (pale green field; Stoppa and Woolley 1997) and (3) steeper trend for Chinese Fangcheng carbonatite (Ying et al. 2004). Individual symbols show carbonatites from Africa (blue circles; Bell and Blenkinsop 1987), Magnet Cove (black crosses; Bell and Blenkinsop 1987), Pakistan (black/orange stars; Tilton et al. 1998), oceanic (triangles; Hoernle et al. 2002), Walloway Australia (black X's; Nelson et al. 1988), Jacupiranga Brazil (solid red squares; Huang et al. 1995), Amba Dongar India (blue hexagons; Simonetti et al. 1995), Vulture calcio-carbonatites Italy (open squares; Rosatelli et al. 2007), Laiwa-Zibu carbonatites from Fangcheng China (orange circles; Ying et al. 2004). Also shown are global basalt fields for MORB+OIB (pale yellow; Hoffman 1997), and Fangcheng basalts (pale blue; Ying et al. 2004).

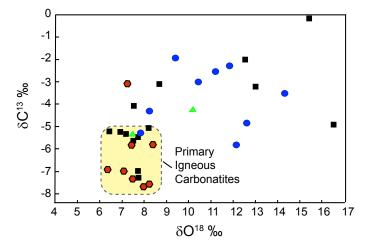


Figure 14. Stable isotope (δ^{18} O vs. δ^{13} C) for global carbonatite complexes. Highlighted region of carbonatites thought to be unaffected by deuteric or hydrothermal alteration labeled "primary igneous carbonatite; after (Taylor et al. 1967). Symbols represent carbonatites from Africa (blue circles), Iron Hill (green triangles), Laacher See Germany (red hexagons), and Alnö Sweden (black squares).

(Miller et al. 2002) and there is a measurable effect of thermal decarbonation on stable isotope composition of carbonates (Sharp et al. 2003).

The mantle range for oxygen isotopes, as determined from the study of chondrites, mantle xenoliths and basalts, is relatively restricted to between 5 and 6%, slightly offset from bulk peridotite silicate minerals such as olivine, orthopyroxene, clinopyroxene, and garnet, which average 7 to 8% δ^{18} O (Deines 1989). The carbon isotope signature of the mantle is more difficult to determine due to the apparent previous under-estimation of high-temperature isotope fractionation for carbon in the mantle (Mikhail et al. 2011), and also because there is large uncertainty over the average concentration of carbon in the mantle (Marty et al. 2013; Shirey et al. 2013; Wood et al. 2013). A large variability is observed in the isotopic compositions of meteorites, xenoliths, and basalts with respect to carbon, but carbonatites seem to have a relatively restricted range with a mode around -5%. This value is more positive than average mantle diamond and chondritic meteorite isotope signatures, and may result from an unknown enrichment mechanism during melt formation from an isotopically averaged source region (Deines 2002).

GENESIS OF CARBONATITE MAGMAS

The three main theories for the origin of carbonatites are essentially:

- Residual melts of fractionated carbonated nephelinite or melilitite (Gittins 1989; Gittins and Jago 1998).
- Immiscible melt fractions of CO₂-saturated silicate melts (Freestone and Hamilton 1980; Amundsen 1987; Kjarsgaard and Hamilton 1988, 1989; Brooker and Hamilton 1990; Kjarsgaard and Peterson 1991; Church and Jones 1995; Lee and Wyllie 1997; Dawson 1998; Halama et al. 2005; Brooker and Kjarsgaard 2011).
- Primary mantle melts generated through partial melting of CO₂-bearing peridotite (Wallace and Green 1988; Sweeney 1994; Harmer and Gittins 1998; Harmer et al. 1998; Ying et al. 2004).

Combinations of these three theories are also popular; for example carbonatite liquids generated by deep melting of carbonated eclogite in the upper mantle infiltrate overlying peridotite to produce silica under-saturated carbonate-bearing melts, which then penetrate the crust and evolve or un-mix (Yaxley and Brey 2004). Carbonatites have also been considered to be generated in the lithospheric mantle as partial melts rising rapidly above a hot ascending mantle plume. If these mantle carbonate melts stall, for example owing to thermal death, they generate carbonate-melt metasomatism in the mantle (Wyllie 1995). As the much hotter center of the plume approaches, melting is induced in the metasomatic horizon and results in generation of the carbonatite melts that are observed on the surface (Bizimis et al. 2003). Although the plume model is quite attractive, recent recognition of strong and repeated lithospheric controls in the compilation of global carbonatite ages are thought to argue against a direct connection to mantle plumes (Woolley and Bailey 2012).

Alternative models for natrocarbonatite petrogenesis have included anatexis of metasomatized basement (Morogan and Martin 1985), incorporation of trona sediments [Na₃(CO₃) (HCO₃)·2H₂O], remobilization of carbonate material already present on the volcano (Church and Jones 1995, and references therein), and condensation from a co-magmatic fluid (Nielsen and Veksler 2001, 2002).

Recently discovered provinces of Neogene- to Quaternary-aged carbonatite-silicate volcanism in Europe (Italy, France, and Spain) are providing important new lines of research for the mantle origins of extrusive carbonatite volcanism (Stoppa and Principe 1998; Stoppa et al. 2005). These new studies are exciting because, unlike carbonatites in general, the young volcanoes have transported mantle xenoliths, which can help constrain their source regions or wallrocks. Derived geotherms can also constrain transport pathways for deep carbon (Jones et al. 2000b; Downes et al. 2002; Bailey and Kearns 2012). These silico-carbonatite volcanic rocks also preserve high-pressure carbonate minerals like aragonite (CaCO₃; Hazen et al. 2013a) as early high-pressure inclusions in olivine (Fo₈₇) considered to have crystallized in the mantle at depths of >100 km (Humphreys et al. 2010, 2012).

Carbonate melt metasomatism

The low viscosity and chemical composition of carbonatites and carbonate melts (Table 1) makes them excellent metasomatic agents, and there are both experimental and natural examples. High P₂O₅/TiO₂ or variable solubility in synthetic carbonate melts was used to suggest metasomatized harzburgite by carbonatite melts (Ryabchikov et al. 1989; Baker and Wyllie 1992) and carbonate metasomatism has been inferred to occur in the lower mantle from experiments at 20-24.5 GPa and 1600-2000 °C (Gasparik and Litvin 2002). Thus, while transfer of mobile silicate (basaltic) melts may adequately account for the chemistry of many spinel peridotites and pyroxenites, highly mobile carbonate melts are believed to have played a pivotal role in the formation of apatite pyroxenites/wehrlites (converted peridotites), carbonate-bearing peridotites (reacted wallrock) and metasomatized mantle xenoliths in continental terrains (O'Reilly and Griffin 2000). Carbonate-metasomatism is observed in some eclogitic xenoliths (Pyle and Haggerty 1994, 1997) and massive eclogite terrains, implying an active role for metasomatic carbonate fluids in subduction zones (Selverstone et al. 1992). "Subduction" experiments with carbonated eclogite at 5-10 GPa, corresponding to approximately 150-300 km depth in the mantle show, that the carbonatitic solidus in eclogite is located at 4 GPa higher in pressure than in the peridotitic system; first carbonate partial melts can be calcium-rich [Ca/(Ca+Fe+Mg) ~ 0.80] in contrast to those produced by melting of carbonated peridotite [Ca/(Ca+Fe+Mg) ~ 0.50] (Hammouda 2003) possibly also influenced by the role of garnet in carbonated eclogite (Knoche et al. 1999). The Th/U ratio may be sensitive to mantle metasomatism related to carbonate or silicate melts where clinopyroxene is stable (Foley et al. 2001) and ultrapotassic mantle metasomatism in East Africa can be notably rich in fluorine (Edgar et al. 1994; Rosatelli et al. 2003) and may result during emplacement of immiscible silicate-carbonatite magmas (Rosatelli et al. 2003).

Melt inclusions in deep volcanic minerals and xenoliths from continental rift systems commonly demonstrate the effects of metasomatism caused by carbonate melts (Seifert and Thomas 1995; Jones et al. 2000b; Downes et al. 2002; Woolley and Bailey 2012). Carbonate melt metasomatism in lherzolite has also been related to derivation from kimberlite transport in the mantle (Bodinier et al. 2004). Sometimes direct evidence for high-pressure carbonatemelts occurs trapped as inclusions in minerals, such as in ultramafic xenoliths from Kerguelen related to oceanic upper mantle domains (Schiano et al. 1994), and globally as carbonatitic alkaline hydrous fluid inclusions in diamond (Navon et al. 1988; Guthrie et al. 1991; Schrauder and Navon 1993, 1994; Izraeli et al. 2001; Tomlinson et al. 2005), which in addition to common inorganic carbon-species C-O-H volatiles also may contain hydrocarbons and nitrogen (Tomilenko et al. 1997).

The percolation of carbonatitic material through olivine-rock matrix (i.e., mantle peridotite) has been proposed to occur at a rate of several millimeters per hour by a process of dissolution-precipitation (Hammouda and Laporte 2000). These infiltration rates are orders of magnitude higher than those previously found for basalt infiltration in mantle lithologies. However, it could be argued that such quick percolation may result in short residence times, which may inhibit chemical interaction and metasomatism to take place (Dalou et al. 2009). Transient mineral reactions to armor veins may greatly extend metasomatic pathways while

depleting fluids in silicate-compatible and hydrous components (Jones et al. 1983; Menzies et al. 1987; Rudnick et al. 1993; Menzies and Chazot 1995; Dawson 2002). Evidence for carbonatite-related metasomatism has been repeatedly recognized in the East African rift region, as manifest in fenitized rocks and glimmerites with abundant phlogopite, pyroxene, and amphibole (Rhodes and Dawson 1975; Dawson and Smith 1988, 1992; Rudnick et al. 1993; Dawson et al. 1995), as well as across the globe in Italy (Rosatelli et al. 2007; Stoppa et al. 2008, 2009; Stoppa and Woolley, 1997), Australia (Andersen et al. 1984), Canary Islands (Frezzotti et al. 2002), Grande Comore in the Indian Ocean (Coltorti et al. 1999), and Greenland (Ionov et al. 1993).

Carbonate melt crystallization of diamond

Natural diamondiferous carbonatites are very rare but are known to occur at Chagatai, Uzbekistan, and a few other diamond-bearing carbonatites are likely related to the crystallization of carbonate-kimberlite (Litvin et al. 2001, 2003; Bobrov et al. 2004), where it is thought that the diamond is syngenetic (Palyanov et al. 1994). In principle, carbonate melts, which are over-saturated with respect to dissolved carbon and sometimes visibly bear graphite, are highly efficient diamond-forming systems under the thermodynamic conditions of diamond stability (Borzdov et al. 1999; Bobrov et al. 2004; Kogarko et al. 2010). Several observations of carbonate as inclusions in mantle diamond (Guthrie et al. 1991) lead to models of diamond formation involving carbonated melts in the mantle (Hammouda 2003). Carbonate melt inclusions have also been identified associated with diamond in continental crust from high pressure metamorphic rocks (De Corte et al. 2000; Korsakov et al. 2005), interpreted as very deep subduction (Korsakov and Hermann 2006) with unknown significance of recently recognized lonsdaleite (hexagonal diamond) in crustal rocks (Godard et al. 2011). Diamond is readily synthesized experimentally from simple carbonates (Pal'yanov et al. 1999a, 1999b, 2002a, 2002b), from alkali potassic carbonate (Shatskii et al. 2002), from hydrous-carbonate (Sokol et al. 2000), from carbonate with sulfide (Spivak et al. 2008), from mixed carbonatealkali-halide systems (Tomlinson et al. 2004), and from mixed carbonate-silicate (kimberlitic) melts (Litvin 2003) to produce artificial diamond rock or "diamondite" with polycrystalline diamond (Litvin and Spivack 2003). Experiments show that "superdeep" diamond can crystallize rapidly from simple Mg-carbonate at pressures up to 20 GPa (Tomlinson et al. 2011). Thus, carbonate melts have been suggested as a medium for the efficient crystallization of diamonds in Earth's mantle, broadly consistent with global distribution of carbonatitic fluids trapped during the growth of natural "coated stone" type mantle diamond (Navon et al. 1988; Tomlinson et al. 2005; Klein-BenDavid et al. 2007) although quantitative details of a genetic connection between carbonate melts and fluids in the mantle are virtually unknown.

Magmas related to carbonate melts

For at least half a century field observations of alkaline silicate-carbonatite systems have suggested a variety of petrogenetic pathways between carbonatites and alkaline silicate magmas are preserved in surface volcanic products at least from the Proterozoic (Harmer 1999; Andersen 2008) through to Recent volcanism (Le Bas 1987). The associations have been tested with increasing sophistication as experimental technology has advanced. Pioneering phase equilibria studies delineated the important role of water (Wyllie and Tuttle 1962). More recent experiments quantified partial melting of mantle lherzolite using major components CaO-MgO-Al₂O₃-SiO₂-CO₂ with a CO₂ content of 0.15 wt%, which showed a continuous change in melt composition approximating to carbonatitic through to kimberlitic melts over the minor melting range 0-1%, initially to a few GPa pressure (Dalton and Presnall 1998), to 3-8 GPa (Gudfinsson and Presnall 2005), and to 6-10 GPa pressure (Brey et al. 2008), where additional preconditioning of the mantle by metasomatism is implicated. In general these experimental studies have avoided alkaline-bearing or indeed alkaline-rich and fluid-bearing systems (but see Litvin et al. 1998; Gasparik and Litvin 2002; Safonov et al. 2007; Brooker and Kjarsgaard

2011) and are still lacking in complexity, and for example, understanding of oxygen fugacity compared with natural systems.

Direct experiments with natural carbonatitic rocks and minerals suffer from a host of different problems, but they can provide indicative results (e.g., Bobrov et al. 2004). Carbonatites may share geochemical trace element signatures with kimberlites (Hornig-Kjarsgaard 1998; Le Roex et al. 2003) and associations with other families of ultramafic rocks such as lamprophyres where CO2-rich ocelli (Huang et al. 2002) might imply arrested unmixing of immiscible liquids. Round spherical textures, such as ocelli in rocks are sometimes ambiguous (Brooker and Hamilton 1990) and coexisting silicate and carbonatite lapilli have been also used to argue against a genetic association (Andersen 2008). The composition of primary kimberlite from the Slave Craton, based on samples of aphanitic kimberlite from the Jericho kimberlite pipe, Northwest Territories, Canada, have minimum CO₂ contents (10-17 wt%) and geochemistry suggesting carbonatite affinities (Price et al. 2000). Potassic silicate glass occurs with calcite carbonatite in lapilli from extrusive carbonatites at Rangwa Caldera Complex, Kenya (Rosatelli et al. 2003). Group II mantle kimberlites have been shown to be experimentally related to carbonate melts in their mantle source region (Ulmer and Sweeney 2002) and metasomatized mantle xenoliths can show, for example, geochemical signatures transitional between kimberlites and carbonatites (Jones 1989). Detailed potential relationships between distinct families of silicate rocks and carbonatites are given in dedicated books and reviews (Le Bas 1987; Woolley and Kempe 1989; Woolley 2003; Mitchell 2005; Woolley and Kjarsgaard 2008b), and others have blurred the boundaries between carbonatite and kimberlite volcanism (Sparks et al. 2009) as evident in early experiments (Wyllie and Huang 1976).

Other indicative experiments of upper mantle carbonate melts have investigated liquid immiscibility (Brooker and Hamilton 1990; Lee and Wyllie 1996), the transition from carbonate to silicate melts in the simplified CaO-MgO-SiO₂-CO₂ system (Moore and Wood 1998), mixed carbonate-chloride-silicate systems (Safonov et al. 2007), dissociation of carbonate in low pressure halide melts (Combes et al. 1977; Cherginets and Rebrova 2002, 2003) and the melting behavior of mantle carbonate-phlogopite lherzolite (Thibault et al. 1992).

FUTURE RESEARCH

Fundamental gaps remain in our knowledge of the petrogenesis of carbonate melts in the deep mantle, which cloud our understanding of the possible origins of carbonatites, including their relationships to mantle silicate rocks and to the deepest known mantle magmas, kimberlites.

Carbonatites at high-pressure

New geological discoveries that provide insights on carbonatites are still being made, and can be very instructive. For example, carbonatite-silicate volcanism carrying mantle xenoliths, carbonatites in major shear zones, and carbonatites associated with ophiolite belts are providing new tests and ideas for conventional research into mantle-derived carbonatitic melts (Tilton et al. 1998; Nasir et al. 2003; Stoppa et al. 2005; Nasir 2006, 2011; Rajesh and Arai 2006; Attoh and Nude 2008; Humphreys et al. 2010; Bailey and Kearns 2012). However, we still lack quantitative understanding of high-pressure behavior in several critical areas; for example high-pressure behavior of mixed C-O-H fluids to calculate carrying capacities over the range of compositions transitional between carbonate-silicate mantle systems, and how these operate in fluid-rich pathways escaping from subduction zones (Stalder et al. 1998). What have been the roles of carbonate melts in the distribution of carbon throughout Earth's history, and how do these roles relate to changing mantle dynamics and different plate tectonic settings? Key will be to map out the phase stability of carbonates from the crust into the mantle to connect observations from the deepest natural samples (inclusions in diamond) with predictions from

theory and experiment (Berg 1986; Biellmann et al. 1993a, 1993b; Brenker 2005; Brenker et al. 2006, 2007). Particularly relevant will be to understand the relative stabilities of low-pressure carbonate and newly discovered families of high-pressure tetracarbonates.

Melt structure of tetracarbonates?

The transformation of carbonate minerals to "tetracarbonates" represents potentially the most significant step-forward in the understanding of the solid reservoirs of carbon at deeper mantle pressures (Oganov et al. 2013), in particular since experimental results suggest the transformation may involve a range of carbon-bearing phases, including nanodiamond (Boulard et al. 2011). The implications for carbonate melt structures, if these are present under lower mantle geotherms, is intriguing to consider. Changes in the density and viscosity in silicate melts occur corresponding to phase changes in the equivalent solid phase due to increases in coordination (Genge 1994; Karki and Stixrude 2010). Thus, jadeite and albite melts display increases in density in both solid and quenched glass phases between 1.0-1.5 GPa and decreases in viscosity relating to the plagioclase to garnet phase transition (Karki and Stixrude 2010). We might therefore expect changes in behavior in carbonate melts corresponding to phase transitions in their crystalline solids with increases in coordination and close packing under compression. Crystalline CaCO₃ transforms from calcite to aragonite structures at ~2 GPa (Suito et al. 2001); however, MDS simulations of CaCO₃ melts suggest no equivalent increase in Ca coordination from 6- to 8-fold (Genge et al. 1995b). The large compressibility of CaCO₃ melts predicted from these simulations, however, would imply that coordination increases are inevitable at higher pressures (>11 GPa). If transformation of CaCO₃ melt structure to a tetrahedral carbonate occurs at lower mantle pressures then a dramatic change in melt properties would be expected owing to the ability of CO₄ to form polymerizable networks. If the theoretical increases in carbonate melt viscosity at high pressures are verified (Jones and Oganov 2010) this behavior would fundamentally inhibit mobility of carbonate melts in the lower mantle and transform previous conceptions (Jones and Oganov 2009; Stoppa et al. 2009). Significant changes in the chemical properties of carbonate melts dramatically change their solubility for metal cations. The site of transformation of tetracarbonate to carbonate magmas in the lower mantle could, therefore, be extremely significant for storage of deep mantle carbon, and we might envisage, for example, precipitation of solid phases from rising carbonate melts.

ACKNOWLEDGMENTS

We are grateful to Alan Woolley, for providing a review of an early draft and to the Natural History Museum London for access to additional specimens and research facilities. The groundwork for this review was supported through graduate studentship training awards at University College London provided by NERC.

REFERENCES

Amundsen HEF (1987) Evidence of liquid immiscibility in the upper mantle. Nature 327:692-695 Andersen T (2008) Qassiarssuk Complex, Gardar Rift, southwest Greenland. Can Mineral 46(4):933-950

Andersen T, O'Reilly SY, Griffin WL (1984) The trapped fluid phase in upper mantle xenoliths from Victoria, Australia: implications for mantle metasomatism. Contrib Mineral Petrol 88(1):72-85

Attoh K, Nude PM (2008) Tectonic significance of carbonatite and ultrahigh-pressure rocks in the Pan-African Dahomeyide suture zone, southeastern Ghana. J Geol Soc 297:217-231

Bailey DK (1989) Carbonate-rich melts from the mantle in the volcanoes of south-east Zambia. Nature 338:415-418

Bailey DK, Kearns S (2012) New forms of abundant carbonatite–silicate volcanism: recognition criteria and further target locations. Mineral Mag 76:271-284

Baker MB, Wyllie PJ (1992) High-pressure apatite solubility in carbonate-rich liquids: implications for mantle metasomatism. Geochim Cosmochim Acta 56(9):3409-3422

- Barker DS, Milliken KL (2008) Cementation of the footprint tuff, Laetoli, Tanzania. Can Mineral 46(4):831-841 Basu AR, Goodwin AM, Tatsumoto M (1984) Sm-Nd study of Archean alkalic rocks from the Superior Province of the Canadian Shield. Earth Planet Sci Lett 70(1):40-46
- Bell DR, Schmitz MD, Janney PE (2003) Mesozoic thermal evolution of the southern African mantle lithosphere. Lithos 71(2-4):273-287
- Bell K (1989) Carbonatites: Genesis and Evolution. Unwin Hyman, London
- Bell K, Blenkinsop J (1987) Nd and Sr isotopic compositions of East African carbonatites: Implications for mantle heterogeneity. Geology 15(2):99-102
- Bell K, Dawson JB (1995) Nd and Sr Isotope Systematics of the Active Carbonatite Volcano, Oldoinyo Lengai.
 In: Carbonatite Volcanism: Oldoinyo Lengai and the Petrogenesis of Natrocarbonatites. Bell K, Keller J (eds) IAVCEI Proceedings in Volcanology 4:101-112
- Bell K, Kjarsgaard BA, Simonetti A (1998) Carbonatites: into the twenty first century. J Petrol 39(11-12):1839-1845
- Bell K, Tilton GR (2001) Nd, Pb and Sr isotopic compositions of East African carbonatites: evidence for mantle mixing and plume inhomogeneity. J Petrol 42(10):1927-1945
- Berg GW (1986) Evidence for carbonate in the Mantle. Nature 324(6092):50-51
- Biellmann C, Gillet P, Guyot F, Peyronneau J, Reynard B (1993a) Experimental-evidence for carbonate stability in the Earths lower mantle. Earth Planet Sci Lett 118(1-4):31-41
- Biellmann C, Guyot F, Gillet P, Reynard B (1993b) High-pressure stability of carbonates: quenching of calcite-II, high-pressure polymorph of CaCO₃. Eur J Mineral 5(3):503-510
- Bizimis M, Salters VJM, Dawson JB (2003) The brevity of carbonatite sources in the mantle: evidence from Hf isotopes. Contrib Mineral Petrol 145:281-300
- Bobrov AV, Litvin YA, Divaev FK (2004) Phase relations and diamond synthesis in the carbonate-silicate rocks of the Chagatai Complex, Western Uzbekistan: Results of experiments at P = 4-7 GPa and T = 1200-1700 degrees C. Geochem Int 42(1):39-48
- Bodinier JL, Menzies MA, Shimizu N, Frey FA, McPherson E (2004) Silicate, hydrous and carbonate metasomatism at Lherz, France: Contemporaneous derivatives of silicate melt-harzburgite reaction. J Petrol 45(2):299-320
- Borzdov YM, Sokol AG, Pal'yanov YN, Kalinin AA, Sobolev NV (1999) Studies of diamond crystallization in alkaline silicate, carbonate and carbonate-silicate melts. Doklady Akademii Nauk 366(4):530-533
- Boulard E, Gloter A, Corgne A, Antonangeli D, Auzende A-L, Perrillat J-P, Guyot Fo, Fiquet G (2011) New host for carbon in the deep Earth. Proc Natl Acad Sci USA 108(13):5184-5187
- Brenker FE (2005) Detection of a Ca-rich lithology in the Earth's deep (>300 km) convecting mantle. Earth Planet Sci Lett 236:579-587
- Brenker FE, Vollmer C, Vincze L, Vekemans B, Szymanski A, Janssens K, Szaloki I, Nasdala L, Joswig W, Kaminsky F (2006) CO₂-recycling to the deep convecting mantle. Geochim Cosmochim Acta 70(18, Supplement 1):A66-A66
- Brenker FE, Vollmer C, Vincze L, Vekemans B, Szymanski A, Janssens K, Szaloki I, Nasdala L, Joswig W, Kaminsky F (2007) Carbonates from the lower part of transition zone or even the lower mantle. Earth Planet Sci Lett 260(1-2):1-9
- Brey GP, Bulatov VK, Girnis AV, Lahaye Y (2008) Experimental melting of carbonated peridotite at 6-10 GPa. J Petrol 49(4):797-821
- Brooker RA, Hamilton DL (1990) Three-liquid immiscibility and the origin of carbonatites. Nature 346:459-462 Brooker RA, Kjarsgaard BA (2011) Silicate-carbonate liquid immiscibility and phase relations in the system SiO₂-Na₂O-Al₂O₃-CaO-CO₂ at 0.1-2.5 GPa with applications to carbonatite genesis. J Petrol 52(7-8):1281-1305
- Castor SB (2008) The Mountain Pass Rare Earth carbonatite and associated ultrapotassic rocks, California. Can Mineral 46(4): 779-806
- Cherginets VL, Rebrova TP (2003) On carbonate ion dissociation in molten alkali metal halides at approximate to 800 degrees C. J Chem Eng Data 48(3):463-467
- Cherginets VL, Rebroya TP (2002) Dissociation of carbonate ions in molten chlorides of alkali metals. Russian J Phys Chem 76(1):118-120
- Church AA, Jones AP (1994) Hollow natrocarbonatite lapilli from the 1992 eruption of Oldoinyo-Lengai, Tanzania. J Geol Soc 151:59-63
- Church AA, Jones AP (1995) Silicate-Carbonate Immiscibility at Oldoinyo-Lengai. J Petrol 36(4):869-889
- Coltorti M, Bonadiman C, Hinton RW, Siena F, Upton BGJ (1999) Carbonatite metasomatism of the oceanic upper mantle: Evidence from clinopyroxenes and glasses in ultramafic xenoliths of Grande Comore, Indian Ocean. J Petrol 40:133-165
- Combes R, Feys R, Tremillon B (1977) Dissociation of carbonate in molten NaCl-KCl. J Electroanal Chem 83:383-385
- Cullers RL, Medaris G (1977) Rare earth elements in carbonatite and cogenetic alkaline rocks: Examples from Seabrook Lake and Callander Bay, Ontario. Contrib Mineral Petrol 65(2):143-153

- Currie KL, Knutson J, Temby PA (1992) The Mud Tank carbonatite complex, central Australia—an example of metasomatism at mid-crustal levels. Contrib Mineral Petrol 109(3):326-339
- Dalou C, Koga KT, Hammouda T, Poitrasson F (2009) Trace element partitioning between carbonatitic melts and mantle transition zone minerals: Implications for the source of carbonatites. Geochim Cosmochim Acta 73(1):239-255
- Dalton JA, Presnall DC (1998) The continuum of primary carbonatitic-kimberlitic melt compositions in equilibrium with lherzolite: Data from the system CaO-MgO-Al₂O₃-SiO₂-CO₂ at 6 GPa. J Petrol 39(11-12):1953-1964
- Dawson JB (1998) Peralkaline nephelinite-natrocarbonatite relationships at Oldoinyo Lengai, Tanzania. J Petrol 39(11-12):2077-2094
- Dawson JB (2002) Metasomatism and partial melting in upper mantle peridotite xenoliths from the Lashaine volcano, northern Tanzania. J Petrol 43(9):1749-1777
- Dawson JB (2008) The Gregory Rift Valley and Neogene-Recent Volcanoes of Northern Tanzania. Geological Society London, London
- Dawson JB, Pinkerton H, Norton GE, Pyle DM (1990) Physico-chemical properties of alkali-carbonatite lavas, Tanzania. Geology 18:260-263
- Dawson JB, Smith JV (1988) Metasomatized and veined upper-mantle xenoliths from Pello Hill, Tanzania: evidence for anomalously-light mantle beneath the Tanzanian sector of the East African Rift Valley. Contrib Mineral Petrol 100(4):510-527
- Dawson JB, Smith JV (1992) Potassium loss during metasomatic alteration of mica pyroxenite from Oldoinyo Lengai, northern Tanzania: contrasts with fenitization. Contrib Mineral Petrol 112(2):254-260
- Dawson JB, Smith JV, Steele IM (1995) Petrology and mineral chemistry of plutonic igneous xenoliths from the carbonatite volcano, Oldoinyo Lengai, Tanzania. J Petrol 36(3):797-826
- De Corte K, Korsakov A, Taylor WR, Cartigny P, Ader M, De Paepe P (2000) Diamond growth during ultrahighpressure metamorphism of the Kokchetav Massif, northern Kazakhstan. Island Arc 9(3):428-438
- Deines P (1968) The carbon and oxygen isotopic composition of carbonates from a mica peridotite dike near Dixonville, Pennsylvania. Geochim Cosmochim Acta 32(6):613-625
- Deines P (1970) The carbon and oxygen isotopic composition of carbonates from the Oka carbonatite complex, Quebec, Canada. Geochim Cosmochim Acta 34(11):1199-1225
- Deines P (1989) Stable isotope variations in Carbonatites. *In*: Carbonatites: Genesis and Evolution. Bell K (ed) Unwin Hyman, London, p 301-359
- Deines P (2002) The carbon isotope geochemistry of mantle xenoliths. Earth Sci Rev 58(3-4):247-278
- Deines P (2004) Carbon isotope effects in carbonate systems. Geochim Cosmochim Acta 68(12):2659-2679
- Demény A, Casillas R, Ahijado A, de La Nuez J, Andrew Milton J, Nagy G (2008) Carbonate xenoliths in La Palma: Carbonatite or alteration product? Chemie Erde 68(4):369-381
- Dobson DP (1995) Synthesis of carbonate melts at high pressure and the origin of natural kimberlites. PhD Dissertation, University College London, London.
- Dobson DP, Crichton WA, Vočadlo L, Jones AP, Wang YB, Uchida T, Rivers M, Sutton SR, Brodholt JP (2000) In situ measurement of viscosity of liquids in the Fe-FeS system at high pressures and temperatures. Am Mineral 85:1838-1842
- Dobson DP, Jones AP, Rabe R, Sekine T, Kurita K, Taniguchi T, Kondo T, Kato T, Shimomura O, Urakawa S (1996) In-situ measurement of viscosity and density of carbonate melts at high pressure. Earth Planet Sci Lett 143(1-4):207-215
- Downes H, Kostoula T, Jones AP, Thirlwall MF (2002) Geochemistry and Sr-Nd isotope composition of peridotite xenoliths from Monte Vulture, south central Italy. Contrib Mineral Petrol 144:78-92
- Downes H, Wall F, Demeny A, Szabo C (2012) Continuing the carbonatite controversy: preface. Mineral Mag 76:255-257
- Doyon JD, Gilbert T, Davies G, Paetsch L (1987) NiO solubility in mixed alkali/alkaline earth carbonates. J Electrochem Soc 134(12):3035-3038
- Edgar AD, Lloyd FE, Vukadinovic D (1994) The role of fluorine in the evolution of ultrapotassic magmas. Mineral Petrol 51(2-4):173-193
- Egorov LS (1970) Carbonatites and ultrabasic-alkaline rocks of the Maimecha-Kotui region, N. Siberia. Lithos 3(4):341-359
- Faile S, Roy DM, Tuttle OF (1963) The Preparation, properties and structure of carbonate glasses. Interim Report, October 1, 1962-August 1, 1963. Other Information: Orig. Receipt Date: 31-DEC-63, p 22. Penn State University, Pennsylvania.
- Fan H-R, Hu F-F, Wang K-Y, Xie Y-H, Mao J, Bierlein FP (2005) Aqueous-carbonic-REE fluids in the giant Bayan Obo deposit, China: implications for REE mineralization. (Mineral Deposit Research: Meeting the Global Challenge) Springer-Verlag, Berlin Heidelberg, p 945-948
- Fine G, Stolper E (1986) Dissolved carbon dioxide in basaltic glasses: concentrations and speciation. Earth Planet Sci Lett 76(3-4):263-278

- Foley SF, Petibon CM, Jenner GA, Kjarsgaard BA (2001) High U/Th partitioning by clinopyroxene from alkali silicate and carbonatite metasomatism: an origin for Th/U disequilibrium in mantle melts? Terra Nova 13(2):104-109
- Franks SM (2011) Rare Earth Minerals: Policies and Issues. Nova Science, Hauppage, NY.
- Freestone IC, Hamilton DL (1980) The role of liquid immiscibility in the genesis of carbonatites An experimental study. Contrib Mineral Petrol 73(2):105-117
- Frezzotti ML, Andersen T, Neumann ER, Simonsen SL (2002) Carbonatite melt-CO₂ fluid inclusions in mantle xenoliths from Tenerife, Canary Islands: A story of trapping, immiscibility and fluid-rock interaction in the upper mantle. Lithos 64(3-4):77-96
- Frost DJ, McCammon CA (2008) The redox state of Earth's mantle. Ann Rev Earth Planet Sci 36(1):389-420
- Gaillard F, Malki M, Iacono-Marziano G, Pichavant M, Scaillet B (2008) Carbonatite melts and electrical conductivity in the asthenosphere. Science 322(5906):1363-1365
- Garson MS, Coats JS, Rock NMS, Deans T (1984) Fenites, breccia dykes, albitites, and carbonatitic veins near the Great Glen Fault, Inverness, Scotland. J Geol Soc 141(4):711-732
- Gaspar JC, Wyllie PJ (1984) The alleged kimberlite-carbonatite relationship evidence from ilmenite and spinel from Premier and Wesselton Mines and the Benfontein Sill, South-Africa. Contrib Mineral Petrol 85(2):133-140
- Gasparik T, Litvin YA (2002) Experimental investigation of the effect of metasomatism by carbonatic melt on the composition and structure of the deep mantle. Lithos 60(3-4):129-143
- Genge MJ (1994) The structure of carbonate melts and implications for the petrogenesis of carbonatite magmas. PhD Dissertation, University College London, London.
- Genge MJ, Jones AP, Price GD (1995a) An infrared and Raman study of carbonate glasses: implications for the structure of carbonatite magmas. Geochim Cosmochim Acta 59(5):927-937
- Genge MJ, Price GD, Jones AP (1995b) Molecular dynamics simulations of CaCO₃ melts to mantle pressures and temperatures: implications for carbonatite magmas. Earth Planet Sci Lett 131(3-4):225-238
- Gittins J (1989) The origin and evolution of carbonatite magmas. *In:* Carbonatites: Genesis and Evolution, Bell K (ed) Unwin Hyman, London, p 580-600
- Gittins J, Jago BC (1998) Differentiation of natrocarbonatite magma at Oldoinyo Lengai volcano, Tanzania. Mineral Mag 62:759-768
- Godard G, Frezzotti ML, Palmeri R, Smith DC (2011) Origin of high-pressure disordered metastable phases (lonsdaleite and incipiently amorphized quartz) in metamorphic rocks: Geodynamic shock or crystal-scale overpressure? *In* Ultrahigh Pressure Metamorphism, 1st Edition: 25 Years After the Discovery of Coesite and Diamond. Dobrzhinetskaya L, Cuthbert S, Faryad W (eds) Elsevier, Amsterdam, p 125-148
- Gudfinsson GH, Presnall DC (2005) Continuous gradations among primary carbonatitic, kimberlitic, melilititic, basaltic, picritic, and komatiitic melts in equilibrium with garnet lherzolite at 3-8 GPa. J Petrol 46(8):1645-
- Guthrie GD, Veblen DR, Navon O, Rossman GR (1991) Sub-micrometer fluid inclusions in turbid-diamond coats. Earth Planet Sci Lett 105(1-3):1-12
- Halama R, Vennemann T, Siebel W, Markl G (2005) The Gronnedal-Ika carbonatite-syenite complex, South Greenland: carbonatite formation by liquid immiscibility. J Petrol 46(1):191-217
- Hammouda T (2003) High-pressure melting of carbonated eclogite and experimental constraints on carbon recycling and storage in the mantle. Earth Planet Sci Lett 214(1-2):357-368
- Hammouda T, Laporte D (2000) Ultrafast mantle impregnation by carbonatite melts. Geology 28(3):283-285
- Harmer RE (1999) The petrogenetic association of carbonatite and alkaline magmatism: constraints from the Spitskop Complex, South Africa. J Petrol 40(4):525-548
- Harmer RE, Gittins J (1998) The Case for Primary, Mantle-derived Carbonatite Magma. J Petrol 39(11-12):1895-1903
- Harmer RE, Lee CA, Eglington BM (1998) A deep mantle source for carbonatite magmatism; evidence from the nephelinites and carbonatites of the Buhera district, SE Zimbabwe. Earth Planet Sci Lett 158:131-142
- Hauri E, Shimizu N, Dieu JJ, Hart SR (1993) Evidence for hotspot-related carbonatite metasomatism in the oceanic upper mantle. Nature 365:221-227
- Hay RL (1983) Natrocarbonatite tephra of Kerimasi volcano, Tanzania. Geology 11(10):599-602
- Hazen RM, Downs RT, Jones AP, Kah L (2013a) Carbon mineralogy and crystal chemistry. Rev Mineral Geochem 75:7-46
- Hazen RM, Downs RT, Kah, L, Sverjensky D (2013b) Carbon mineral evolution. Rev Mineral Geochem 75:79-107
- Hoernle K, Tilton G, Le Bas M, Duggen S, Garbe-Schönberg D (2002) Geochemistry of oceanic carbonatites compared with continental carbonatites: mantle recycling of oceanic crustal carbonate. Contrib Mineral Petrol 142(5):520-542
- Hoffman AW (1997) Mantle geochemistry: the message from oceanic volcanism. Nature 385:219-229

- Holm PM, Wilson JR, Christensen BP, Hansen L, Hansen SL, Hein KM, Mortensen AK, Pedersen R, Plesner S, Runge MK (2006) Sampling the Cape Verde mantle plume: Evolution of melt compositions on Santo Antåo, Cape Verde Islands. J Petrol 47(1):145-189
- Hornig-Kjarsgaard I (1998) Rare earth elements in sovitic carbonatites and their mineral phases. J Petrol 39(11-12):2105-2121
- Horstmann UE, Verwoerd WJ (1997) Carbon and oxygen isotope variations in southern African carbonatites. J African Earth Sci 25(1):115-136
- Huang Y-M, Hawkesworth CJ, van Calsteren P, McDermott F (1995) Geochemical characteristics and origin of the Jacupiranga carbonatites, Brazil. Chem Geol 119(1-4):79-99
- Huang Z, Liu C, Xiao H, Han R, Xu C, Li W, Zhong K (2002) Study on the carbonate ocelli-bearing lamprophyre dykes in the Ailaoshan gold deposit zone, Yunnan Province. Sci China Ser D Earth Sci 45(6):494-502
- Humphreys ER, Bailey DK, Hawkesworth CJ, Wall F, Najorka J, Rankin A (2010) Aragonite in olivine from Calatrava, Spain—Evidence for mantle carbonatite melts from >100 km depth. Geology 38:911-914
- Ionov DA, Dupuy C, O'Reilly SY, Kopylova MG, Genshaft YS (1993) Carbonated peridotite xenoliths from Spitsbergen: implications for trace element signature of mantle carbonate metasomatism. Earth Planet Sci Lett 119(3):283-297
- Izraeli ES, Harris JW, Navon O (2001) Brine inclusions in diamonds: a new upper mantle fluid. Earth Planet Sci Lett 187(3-4):323-332
- Jones AP (1989) Upper mantle enrichment by kimberlitic or carbonatitic magmatism. *In*: Carbonatites: Genesis and Evolution. Bell K (ed) Unwin Hyman, London, p 448-463
- Jones AP (2000) Carbonatite thematic set. Mineral Mag 64(4):581-582
- Jones AP, Claeys P, Heuschkel S (2000a) Impact melting of carbonates from the Chicxulub crater. *In:* Impacts and the Early Earth. 91. Gilmour I, Koeberl C (eds) Spinger-Verlag, Berlin, p 343-361
- Jones AP, Dobson DP, Genge M (1995a) Comment on physical-properties of carbonatite magmas inferred from molten-salt data, and application to extraction patterns from carbonatite-silicate magma chambers discussion. Geol Mag 132(1):121-121
- Jones AP, Kostoula T, Stoppa F, Woolley AR (2000b) Petrography and mineral chemistry of mantle xenoliths in a carbonate-rich melilititic tuff from Mt. Vulture volcano, southern Italy. Mineral Mag 64(4):593-613
- Jones AP, Oganov A (2009) Superdeep carbonate melts in the Earth. Goldschmidt Conference, p A603, Vienna, Austria.
- Jones AP, Oganov A (2010) Carbon rich melts in the Earth's deep mantle. *In*: Diamond Workshop Bressanone. F Nestol (ed) http://www.univie.ac.at/Mineralogie/EMU/media/NESTOLA/Jones_1.pdf
- Jones AP, Smith JV, Dawson JB (1983) Mantle metasomatism in 14 veined peridotites from Bultfontein Mine, South Africa. J Geol 90:435-453
- Jones AP, Wall F, Williams CT (1995b) Rare Earth Minerals: Chemistry, Origin and Ore Deposits. Springer-Verlag, Berlin
- Jones AP, Wyllie PJ (1983) Low temperature glass quenched from synthetic rare earth carbonatite: implications for the origin of the Mountain Pass deposit, California. Econ Geol 78:1721-1723
- Jones AP, Wyllie PJ (1986) Solubility of rare earth elements in carbonatite magmas, indicated by the liquidus surface in CaCO₃-Ca(OH)₂-La(OH)₃ at 1 kbar pressure. Appl Geochem 1(1):95-102
- Jørgensen JØ, Holm PM (2002) Temporal variation and carbonatite contamination in primitive ocean island volcanics from Sao Vicente, Cape Verde Islands. Chem Geol 192:249-267
- Kalt A, Hegner E, Satir M (1997) Nd, Sr, and Pb isotopic evidence for diverse lithospheric mantle sources of East African Rift carbonatites. Tectonophysics 278(1-4):31-45
- Kaminsky F (2012) Mineralogy of the lower mantle: A review of 'super-deep' mineral inclusions in diamond. Earth Sci Rev 110:127-147
- Kaminsky F, Wirth R, Schreiber A, Thomas R (2009) Nyerereite and nahcolite inclusions in diamond: evidence for lower-mantle carbonatitic magmas. Mineral Mag 73(5):797-816
- Kaminsky, Kaminsky F, Zakharchenko, Zakharchenko O, Davies, Davies R, Griffin, Griffin W, Khachatryan B, Khachatryan-Blinova G, Shiryaev, Shiryaev A (2001) Superdeep diamonds from the Juina area, Mato Grosso State, Brazil. Contrib Mineral Petrol 140(6):734-753
- Karki BB, Stixrude L (2010) Viscosity of MgSiO₃ liquid at mantle conditions and implications for early magma ocean. Science 328:740-742
- Keller J, Hoefs J (1995) Stable isotope characteristics of recent natrocarbonatites from Oldoinyo Lengai. In: Carbonatite Volcanism: Oldoinyo Lengai and the Petrogenesis of Natrocarbonatites. Bell K, Keller J (eds) IAVCEI Proceedings in Volcanology 4:113-123
- Keller J, Krafft M (1990) Effusive natrocarbonatite activity of Oldoinyo Lengai, June 1988. Bull Volcanol 52(8):629-645
- Keller J, Zaitsev AN (2006) Calciocarbonatite dykes at Oldoinyo Lengai, Tanzania: the fate of natrocarbonatite. Can Mineral 44(4):857-876
- Kjarsgaard B, Hamilton DL (1988) Liquid immiscibility and the origin of alkali-poor carbonatites. Mineral Mag 52:43-55

- Kjarsgaard B, Hamilton DL (1989) The genesis of carbonatites by immiscibility. *In*: Carbonatites: Genesis and Evolution. Bell K (ed) Unwin Hyman, London, p 388-404
- Kjarsgaard B, Peterson T (1991) Nephelinite-carbonatite liquid immiscibility at Shombole volcano, East Africa: Petrographic and experimental evidence. Mineral Petrol 43(4):293-314
- Klein-BenDavid O, Izraeli ES, Hauri E, Navon O (2007) Fluid inclusions in diamonds from the Diavik mine, Canada and the evolution of diamond-forming fluids. Geochim Cosmochim Acta 71(3):723-744
- Klemme S, Meyer HP (2003) Trace element partitioning between baddeleyite and carbonatite melt at high pressures and high temperatures. Chem Geol 199(3-4):233-242
- Knoche R, Sweeney RJ, Luth RW (1999) Carbonation and decarbonation of eclogites: the role of garnet. Contrib Mineral Petrol 135(4):332-339
- Kogarko LN (1993) Geochemical characteristics of oceanic carbonatites from Cape Verde Islands. South African J Geol 96:119-125
- Kogarko LN, Ryabchikov ID, Divaev FK, Wall F (2010) Regime of carbon compounds in carbonatites in Uzbekistan: evidence from carbon isotopic composition and thermodynamic simulations. Geochem Int 11:1053-1063
- Kogarko LN, Zartman RE (2007) A Pb isotope investigation of the Guli massif, Maymecha-Kotuy alkalineultramafic complex, Siberian flood basalt province, Polar Siberia. Mineral Petrol 89(1):113-132
- Korsakov AV, Hermann J (2006) Silicate and carbonate melt inclusions associated with diamonds in deeply subducted carbonate rocks. Earth Planet Sci Lett 241(1-2):104-118
- Korsakov AV, Vandenabeele P, Theunissen K (2005) Discrimination of metamorphic diamond populations by Raman spectroscopy (Kokchetav, Kazakhstan). Spectrochim Acta A 61:2378-2385
- Krafft M, Keller J (1989) Temperature measurements in carbonatite lava lakes and flows from Oldoinyo Lengai, Tanzania. Science 245(4914):168-170
- Kraft S, Knittle E, Williams Q (1991) Carbonate stability in the Earths mantle a vibrational spectroscopic study of aragonite and dolomite at high-pressures and temperatures. J Geophys Res 96(B11):17997-18009
- Larsen LM, Rex DC (1992) A review of the 2500 Ma span of alkaline-ultramafic, potassic and carbonatitic magmatism in West Greenland. Lithos 28(3-6):367-402
- Le Bas MJ (1971) Per-alkaline volcanism, crustal swelling, and rifting. Nature Phys Sci 230(12):85-87
- Le Bas MJ (1987) Nephelinites and carbonatites. Geol Soc London Special Pub 30(1):53-83
- Le Bas MJ, Kellere J, Wall F, Williams CT, Peishan Z (1992) Carbonatite dykes at Bayan Obo, Inner Mongolia, China. Mineral Petrol 46:195-228
- Le Bas MJ, SYang XM, Taylor RN, Spiro B, Milton JA, Peishan Z (2007) New evidence from a calcite-dolomite carbonatite dyke for the magmatic origin of the massive Bayan Obo ore-bearing dolomite marble, inner Mongolia, China. Mineral Petrol 91:281-307
- Le Maitre RW (2002) Igneous Rocks: A Classification and Glossary of Terms. Cambridge University Press, Cambridge, UK
- Le Roex AP, Bell DR, Davis P (2003) Petrogenesis of group I kimberlites from Kimberley, South Africa: Evidence from bulk-rock geochemistry. J Petrol 44(12):2261-2286
- Lee WJ, Wyllie PJ (1996) Liquid immiscibility in the join NaAlSi₃O₈-CaCO₃ to 2 center dot 5 GPa and the origin of calciocarbonatite magmas. J Petrol 37(5):1125-1152
- Lee WJ, Wyllie PJ (1997) Liquid immiscibility between nephelinite and carbonatite from 1.0 to 2.5 GPa compared with mantle melt compositions. Contrib Mineral Petrol 127(1):1-16
- Lessing PA, Yang ZZ, Miller GR, Yamada H (1988) Corrosion of metal oxide ceramics in molten lithium-potassium carbonates. J Electrochem Soc 135(5):1049-1057
- Litvin YA (2003) Mantle genesis of diamond in carbonate-silicate-carbon melts of variable chemistry: Evidence from high-pressure experiments. Geochim Cosmochim Acta 67(18):A256-A256
- Litvin YA, Chudinovskikh LT, Zharikov VA (1998) Crystallization of diamond in the system Na₂Mg(CO₃)₂-K₂Mg(CO₃)₂-C at 8-10 GPa. Doklady Akad Nauk 359(5):668-670
- Litvin YA, Jones AP, Beard AD, Divaev FK, Zharikov VA (2001) Crystallization of diamond and syngenetic minerals in melts of diamondiferous carbonatites at Chagatai Massif, Uzbekistan; Experiment at 7.0 GPa. Dokl Earth Sci 318A:1066-1069
- Litvin YA, Spivack A (2003) Rapid growth of diamondite at the contact between graphite and carbonate melt: Experiments at 7.5-8.5 GPa. Dokl Earth Sci 391A:888-891
- Litvin YA, Spivak AV, Matveev YA (2003) Experimental study of diamond formation in the molten carbonatesilicate rocks of the Kokchetav metamorphic complex at 5.5-7.5 GPa. Geochem Int 41(11):1090-1098
- Lottermoser BG (1990) Rare-earth element mineralisation within the Mt. Weld carbonatite laterite, Western Australia. Lithos 24(2):151-167
- Lu SH, Selman JR (1989) Hydrogen oxidation in molten carbonate: mechanistic analysis of potential sweep data J Electrochem Soc 136:1063-1072
- Luth RW (1993) Diamonds, eclogites, and the oxidation-state of the Earth's mantle. Science 261:66-68
- Martinez I, Agrinier P, Scharer U, Javoy M (1994) A SEM ATEM and stable-isotope study of carbonates from the Haughton Impact Crater, Canada. Earth Planet Sci Lett 121(3-4):559-574

- Martinez I, Deutsch A, Scharer U, Ildefonse P, Guyot F, Agrinier P (1995) Shock recovery experiments on dolomite and thermodynamical calculations of impact-induced decarbonation. J Geophys Res Solid Earth 100(B8):15465-15476
- Marty B, Tolstikhin I, Kamensky IL, Nivin V, Balaganskaya E, Zimmermann J-L (1998) Plume-derived rare gases in 380 Ma carbonatites from the Kola region (Russia) and the argon isotopic composition in the deep mantle. Earth Planet Sci Lett 164(1-2):179-192
- Marty B, Alexander CMO'D, Raymond SN (2013) Primordial origins of Earth's carbon. Rev Mineral Geochem 75:149-181
- Masaki Y, Yuka H, Naoko N, Hirogo K (2005) Rb-Sr, Sm-Nd ages of the Phalaborwa Carbonatite Complex, South Africa. Polar Geosci 18:101-113
- Mattey DP, Taylor WR, Green DH, Pillinger CT (1990) Carbon isotopic fractionation between CO₂ vapor, silicate and carbonate melts: an experimental-study to 30 Kbar. Contrib Mineral Petrol 104(4):492-505
- Menzies M, Chazot G (1995) Fluid processes in diamond to spinel facies shallow mantle. J Geodyn 20(4):387-415
- Menzies MA, Rogers NW, Tindle A, Hawkesworth CJ (1987) Metasomatic and enrichment processes in lithospheric peridotites, an effect of asthenosphere-lithosphere Interaction. *In:* Mantle Metasomatism. Menzies MA, Hawkesworth CJ (eds) Academic Press, London, p 313-385
- Mikhail S, Shahar A, Hunt S, A, Verchovsky AB, Jones AP (2011) An experimental investigation of the pressure effect on stable isotope fractionation at high temperature: Implications for mantle processes and core formation in celestial bodies. Lunar Planet Sci Conf Proc 42:1376.
- Miller MF, Franchi IA, Thiemens MH, Jackson TL, Brack A, Kurat G, Pillinger CT (2002) Mass-independent fractionation of oxygen isotopes during thermal decomposition of carbonates. Proc Natl Acad Sci USA 99(17):10988-10993
- Mitchell RH (2005) Carbonatites and carbonatites and carbonatites. Can Mineral 43(6):2049-2068
- Moine BN, Gregoire M, O'Reilly SY, Delpech G, Sheppard SMF, Lorand JP, Renac C, Giret A, Cottin JY (2004a) Carbonatite melt in oceanic upper mantle beneath the Kerguelen Archipelago. Lithos 75(1-2):239-252
- Moine BN, Gregoire M, O'Reilly SY, Delpech G, Sheppard SMF, Lorand JP, Renac C, Giret A, Cottin JY (2004b) Carbonatite melt in oceanic upper mantle beneath the Kerguelen Archipelago. Lithos 75:239-252
- Moore KR, Wood BJ (1998) The transition from carbonate to silicate melts in the CaO-MgO-SiO₂-CO₂ system. J Petrol 39(11-12):1943-1951
- Morogan V, Martin RF (1985) Mineralogy and partial melting of fenitized crustal xenoliths in the Oldoinyo Lengai carbonatitic volcano, Tanzania. Am Mineral 70:1114-1126
- Mysen BO (1983) The structure of silicate melts. Annu Rev Earth Planet Sci 11(1):75-97
- Mysen BO, Ryerson FJ, Virgo D (1981) The structural role of phosphorus in silicate melts. Am Mineral 66:106-117
- Nasir S (2006) Geochemistry and petrology of Tertiary volcanic rocks and related ultramafic xenoliths from the central and eastern Oman Mountains. Lithos 90:249-270
- Nasir S (2011) Petrogenesis of ultramafic lamprophyres and carbonatites from the Batain Nappes, eastern Oman continental margin. Contrib Mineral Petrol 161:47-74
- Nasir S, Hanna S, Al-Hajari S (2003) The petrogenetic association of carbonatite and alkaline magmatism: Constrains from the Masfut-Rawda Ridge, Northern Oman Mountains. Mineral Petrol 77:235-258
- Navon O, Hutcheon ID, Rossman GR, Wasserburg GJ (1988) Mantle-derived fluids in diamond micro-inclusions. Nature 335:784-789
- Nedosekova IL, Vladykin NV, Pribavkin SV, Bayanova TB (2009) The Il'mensky-Vishnevogorsky Miaskite-Carbonatite Complex, the Urals, Russia: Origin, ore resource potential, and sources. Geol Ore Deposits 51:139-161
- Nelson DR, Chivas AR, Chappell BW, McCulloch MT (1988) Geochemical and isotopic systematics in carbonatites and implications for the evolution of ocean-island sources. Geochim Cosmochim Acta 52:1-17
- Nielsen TF, Veksler IV (2002) Is natrocarbonatite a cognate fluid condensate? Contrib Mineral Petrol 142(4):425-435
- Nielsen TFD, Veksler IV (2001) Oldoinyo Lengai natrocarbonatite revisited: a cognate fluid condensate? J Afr Earth Sci 32(1):A27-A28
- Oganov AR, Hemley RJ, Hazen RM, Jones AP (2013) Structure, bonding, and mineralogy of carbon at extreme conditions. Rev Mineral Geochem 75:47-77
- Oganov A, Ono S, Ma Y, Glass CW, Garcia A (2008) Novel high-pressure structures of MgCO₃, CaCO₃ and CO₂ and their role in Earth's lower mantle. Earth Planet Sci Lett 273(1-2):38-47
- Oppenheimer C (1998) Satellite observation of active carbonatite volcanism at Ol Doinyo Lengai, Tanzania. Int J Remote Sensing 19(1):55-64
- O'Reilly SY, Griffin WL (2000) Apatite in the mantle: implications for metasomatic processes and high heat production in Phanerozoic mantle. Lithos 53(3-4):217-232

- Orfield ML, Shores DA (1988) Solubility of NiO in molten Li₂CO₃-Na₂CO₃-K₂CO₃, and Rb₂CO₃ at 910 °C. J Electrochem Soc 135:1662-1672
- Orfield ML, Shores DA (1989) The solubility of NiO in binary mixtures of molten carbonates. J Electrochem Soc 136(10):2862-2866
- Pal'yanov YN, Khokhryakov AF, Borzdov YM, Doroshev AM, Tomilenko AA, Sobolev NV (1994) Inclusions in synthetic diamonds. Dokl Akad Nauk 338(1):78-80
- Pal'yanov YN, Sokol AG, Borzdov YM, Khokhryakov AF (2002a) Fluid-bearing alkaline carbonate melts as the medium for the formation of diamonds in the Earth's mantle: An experimental study. Lithos 60(3-4):145-159
- Pal'yanov YN, Sokol AG, Borzdov YM, Khokhryakov AF, Shatsky AF, Sobolev NV (1999a) The diamond growth from Li_2CO_3 , Na_2CO_3 , K_2CO_3 and Cs_2CO_3 solvent-catalysts at P=7 GPa and T=1700-1750 degrees C. Diamond Relat Mater 8(6):1118-1124
- Pal'yanov YN, Sokol AG, Borzdov YM, Khokhryakov AF, Sobolev NV (1999b) Diamond formation from mantle carbonate fluids. Nature 400(6743):417-418
- Pal'yanov YN, Sokol AG, Borzdov YM, Khokhryakov AF, Sobolev NV (2002b) Diamond formation through carbonate-silicate interaction. Am Mineral 87:1009-1013
- Patchett JP, Kuovo O, Hedge CE, Tatsumoto M (1982) Evolution of continental crust and mantle heterogeneity: Evidence from Hf isotopes. Contrib Mineral Petrol 78(3):279-297
- Pauling L (1960) The Nature of the Chemical Bond and the Structure of Molecules and Crystals. Cornell University Press, New York
- Pearce NJG, Leng MJ (1996) The origin of carbonatites and related rocks from the Igaliko Dyke Swarm, Gardar Province, South Greenland: field, geochemical and C-O-Sr-Nd isotope evidence. Lithos 39:21-40
- Pineau F, Javoy M, Allegre CJ (1973) Etude systématique des isotopes de l'oxygène, du carbone et du strontium dans les carbonatites. Geochim Cosmochim Acta 37:2363-2377
- Presnall DC, Gudfinnsson GH (2005) Carbonate-rich melts in the oceanic low-velocity zone and deep mantle. Geol Soc Am Spec Pap 388:207-216
- Price SE, Russell JK, Kopylova MG (2000) Primitive Magma From the Jericho Pipe, N.W.T., Canada: Constraints on primary kimberlite melt chemistry. J Petrol 41(6):789-808
- Puustinen K (1972) Richterite and actinolite from the Siilinjarvi carbonatite complex, Finland. Bull Geol Soc Finland 44:83-86
- Pyle JM, Haggerty SE (1994) Silicate-carbonate liquid immiscibility in upper-mantle eclogites: Implications for natrosilicic and carbonatitic conjugate melts. Geochim Cosmochim Acta 58:2997-3011
- Pyle JM, Haggerty SE (1997) Eclogites and the metasomatism of eclogites from the Jagersfontein Kimberlite: Punctuated transport and implications for alkali magmatism. Geochim Cosmochim Acta 62(7):1207-1231
- Ragone SE, Datta RK, Roy DM, Tuttle OF (1966) The system potassium carbonate-magnesium carbonate. J Phys Chem 70(10):3360-3361
- Rajesh VJ, Arai S (2006) Baddeleyite-apatite-spinel-phlogopite (BASP) rock in Achankovil Shear Zone, South India, as a probable cumulate from melts of carbonatite affinity. Lithos 90(1-2):1-18
- Rhodes JM, Dawson JB (1975) Major and trace element chemistry of peridotite inclusions from the Lashaine volcano, Tanzania. Phys Chem Earth 9:545-557
- Richardson DG, Birkett TC (1996) Carbonatite-associated deposits. In: Geology of Canadian Mineral Deposit Types. Eckstrand OR, Sinclair WD, Thorpe RI (eds) Geological Survey of Canada, Ottawa, p 541-558
- Ridley WI, Dawson JB (1975) Lithophile trace element data bearing on the origin of peridotite xenoliths, ankaramite and carbonatite from Lashaine volcano, N. Tanzania. Phys Chem Earth 9:559-569
- Rosatelli G, Wall F, Le Bas MJ (2003) Potassic glass and calcite carbonatite in lapilli from extrusive carbonatites at Rangwa Caldera Complex, Kenya. Mineral Mag 67(5):931-955
- Rosatelli G, Wall F, Stoppa F (2007) Calcio-carbonatite melts and metasomatism in the mantle beneath Mt. Vulture (Southern Italy). Lithos 99(3-4):229-248
- Ruberti E, Enrich GER, Gomes CB, Comin-Chiarmonti P (2008) Hydrothermal REE fluorocarbonate mineralization at Barra do Itapirapua, a multiple stockwork carbonatite, Southern Brazil. Can Mineral 46(4):901-914
- Rudnick RL, McDonough WF, Chappell BW (1993) Carbonatite Metasomatism in the Northern Tanzanian Mantle: Petrographic and Geochemical Characteristics. Earth Planet Sci Lett 114(4):463-475
- Ryabchikov ID, Baker M, Wyllie PJ (1989) Phosphate-bearing carbonatite melts equilibrated with mantle lherzolites at 30-kbar. Geokhimiya (5):725-729
- Safonov OG, Perchuk LL, Litvin YA (2007) Melting relations in the chloride-carbonate-silicate systems at highpressure and the model for formation of alkalic diamond-forming liquids in the upper mantle. Earth Planet Sci Lett 253:112-128
- Scales M (1989) Niobec: one-of-a-kind mine. Can Min J 110:43-46
- Schiano P, Clocchiatti R, Shimizu N, Weis D, Mattielli N (1994) Cogenetic silica-rich and carbonate-rich melts trapped in mantle minerals in Kerguelen ultramafic xenoliths: implications for metasomatism in the oceanic upper-mantle. Earth Planet Sci Lett 123(1-4):167-178

- Schrauder M, Navon O (1993) Solid carbon-dioxide in a natural diamond. Nature 365:42-44
- Schrauder M, Navon O (1994) Hydrous and carbonatitic mantle fluids in fibrous diamonds from Jwaneng, Botswana. Geochim Cosmochim Acta 58:761-771
- Seifert W, Thomas R (1995) Silicate-carbonate immiscibility: A melt inclusion study of olivine melilitite and wehrlite xenoliths in tephrite from the Elbe zone, Germany. Chemie Erde 55(4):263-279
- Selverstone J, Franz G, Thomas S, Getty S (1992) Fluid variability in 2-GPa eclogites as an indicator of fluid behavior during subduction. Contrib Mineral Petrol 112(2-3):341-357
- Sharma SK, Simons B (1980) Raman study of K₂CO₃-MgCO₃ glasses. Carnegie Institute. Washington Yearbook 79:322-326, http://www.archive.org/details/yearbookcarne79197980carn
- Sharp ZD, Papike JJ, Durakiewicz T (2003) The effect of thermal decarbonation on stable isotope compositions of carbonates. Am Mineral 88:87-92
- Shatskii AF, Borzdov YM, Sokol AG, Pal'yanov YN (2002) Phase formation and diamond crystallization in carbon-bearing ultrapotassic carbonate-silicate systems. Geol Geofiz 43(10):940-950
- Shirey SB, Cartigny P, Frost DJ, Keshav S, Nestola F, Nimis P, Pearson DG, Sobolev NV, Walter MJ (2013) Diamonds and the geology of mantle carbon. Rev Mineral Geochem 75:355-421
- Sifre D, Gaillard F (2012) Electrical conductivity measurements on hydrous carbonate melts at mantle pressure. European Mineralogical Conference 1:EMC2012-502, http://meetingorganizer.copernicus.org/EMC2012/EMC2012-502.pdf
- Silva LC, Le Bas MJ, Robertson AHF (1981) An oceanic carbonatite volcano on Santiago, Cape Verde Islands. Nature 294:644-645
- Simonetti A, Bell K, Shrady C (1997) Trace- and rare-earth-element geochemistry of the June 1993 natrocarbonatite lavas, Oldoinyo Lengai (Tanzania): Implications for the origin of carbonatite magmas. J Volcanol Geotherm Res 75:89-106
- Simonetti A, Bell K, Viladkar SG (1995) Isotopic data from the Amba Dongar carbonatite complex, west-central India; evidence for an enriched mantle source. Chem Geol 122:185-198
- Simonetti A, Goldstein SL, Schmidberger SS, Viladkar SG (1998) Geochemical and Nd, Pb, and Sr isotope data from Deccan alkaline complexes: Inferences for mantle sources and plume-lithosphere interaction. J Petrol 39(11-12):1847-1864
- Smith MP, Henderson P (2000) Preliminary fluid inclusion constraints on fluid evolution in the Bayan Obo Fe-REE-Nb deposit, Inner Mongolia, China. Econ Geol 95(7):1371-1388
- Sokol AG, Tomilenko AA, Pal'yanov YN, Borzdov YM, Pal'yanova GA, Khokhryakov AF (2000) Fluid regime of diamond crystallisation in carbonate-carbon systems. Euro J Mineral 12(2):367-375
- Sparks RSJ, Brooker RA, Field M, Kavanagh J, Schumacher JC, Walter MJ, White J (2009) The nature of erupting kimberlite melts. Nature 112:429-438
- Spivak AV, Litvin YA, Shushkanova AV, Litvin VYu, Shiryaev AA (2008) Diamond formation in carbonatesilicate-sulfide-carbon melts: Raman- and IR-microspectroscopy. Euro J Mineral 20:341-347
- Srivastava RK, Rajesh K, Hall RP (1995) Tectonic Setting of Indian Carbonatites. *In:* Magmatism in Relation to Diverse Tectonic Settings. Srivastava RK, Rajesh K, Chandra R (eds) Balkema, Rotterdam, p 135-154
- Stalder R, Foley SF, Brey GP, Horn I (1998) Mineral aqueous fluid partitioning of trace elements at 900-1200 degrees C and 3.0-5.7 GPa: New experimental data for garnet, clinopyroxene, and rutile, and implications for mantle metasomatism. Geochim Cosmochim Acta 62(10):1781-1801
- Stoppa F, Jones A, Sharygin V (2009) Nyerereite from carbonatite rocks at Vulture volcano: implications for mantle metasomatism and petrogenesis of alkali carbonate melts. Cent Euro J Geosci 1(2):131-151
- Stoppa F, Principe C (1998) High energy eruption of carbonatitic magma at Mt. Vulture (Southern Italy): The Monticchio Lakes Formation. J Volc Geotherm Res 80(1-2):137-153
- Stoppa F, Rosatelli G, Wall F, Jeffries T (2005) Geochemistry of carbonatite: silicate pairs in nature: a case history from Central Italy. Lithos 85:26-47
- Stoppa F, Woolley AR (1997) The Italian carbonatites: field occurrence, petrology and regional significance. Mineral Petrol 59:43-67
- Streckeisen A (1980) Classification and nomenclature of volcanic rocks, lamprophyres, carbonatites and melilitic rocks, IUGS Subcomission on the Systematics of Igneous Rocks, Geol Rundsch 69:194-207
- Suito K, Namba J, Horikawa T, Taniguchi Y, Sakurai N, Kobayashi M, Onodera A, Shimomura O, Kikegawa T (2001) Phase relations of CaCO₃ at high pressure and high temperature. Am Mineral 86(9):997-1002
- Suwa BK, Oana S, Wada H, Osaki S (1975) Isotope geochemistry and petrology of African carbonatites. Phys Chem Earth 9:735-745
- Sweeney RJ (1994) Carbonatite melt compositions in the Earth's mantle. Earth Planet Sci Lett 128(3-4):259-270 Taylor HP Jr, Frechen J, Degens ET (1967) Oxygen and carbon isotope studies of carbonatites from the Laacher See District, West Germany and the Alnö District, Sweden. Geochim Cosmochim Acta 31(3):407-430
- Thibault Y, Edgar AD, Lloyd FE (1992) Experimental investigation of melts from a carbonated phlogopite lherzolite: Implications for metasomatism in the continental lithospheric mantle. Am Mineral 77(7-8):784-794

- Tilton GR, Bryce JG, Mateen A (1998) Pb-Sr-Nd isotope data from 30 and 300 Ma collision zone carbonatites in north-west Pakistan, J Petrol 39:1865-1871
- Tomilenko AA, Chepurov AI, Palyanov YN, Pokhilenko LN, Shebanin AP (1997) Volatile components in the upper mantle (from data on fluid inclusions). Geol Geofiz 38(1):276-285
- Tomlinson E, De Schrijver I, De Corte K, Jones AP, Moens L, Vanhaecke F (2005) Trace element compositions of submicroscopic inclusions in coated diamond: A tool for understanding diamond petrogenesis. Geochim Cosmochim Acta 69(19):4719-4732
- Tomlinson E, Jones A, Milledge J (2004) High-pressure experimental growth of diamond using C-K₂CO₃-KCl as an analogue for Cl-bearing carbonate fluid. Lithos 77(1-4):287-294
- Tomlinson EL, Howell D, Jones AP, Frost DJ (2011) Characteristics of HPHT diamond grown at sub-lithopshere conditions (10-20 GPa). Diamond Relat Mater 20(1):11-17
- Toyoda K, Horiuchi H, Tokonami M (1994) Dupal anomaly of Brazilian carbonatites: Geochemical correlations with hotspots in the South Atlantic and implications for the mantle source. Earth Planet Sci Lett 126(4):315-331
- Treiman AH, Schedl A (1983) Properties of carbonatite magma and processes in carbonatite magma chambers. J Geol 91(4):437-447
- Turnbull D (1956) Phase changes. *In:* Solid State Physics 3. Sietz F, Turnbull D (eds) Academic Press, New York, p 225-306
- Tuttle OF, Gittins J (eds) (1966) Carbonatites. Interscience Publishers, New York
- Ulmer P, Sweeney RJ (2002) Generation and differentiation of group II kimberlites: Constraints from a high-pressure experimental study to 10 GPa. Geochim Cosmochim Acta 66(12):2139-2153
- Veizer J, Bell K, Jansen SL (1992) Temporal distribution of carbonatites. Geology 20:1147-1149
- Verwoerd WJ (2008) The Goudini carbonatite complex, South Africa: a re-appraisal. Can Mineral 46(4):825-830
- Vladykin NV (2009) Potassium alkaline lamproite-carbonatite complexes: petrology, genesis, and ore reserves. Russian Geol Geophys 50(12):1119-1128
- Wall F, Mariano AN (1996) Rare earth minerals in carbonatites: A discussion centred on the Kangankunde carbonatite, Malawi. In: Rare Earth Minerals: Chemistry Origin and Ore Deposits. Jones AP, Wall F, Williams CT (eds) Chapman and Hall, London, p 193-225
- Wall F, Zaitsev AN (2004) Phoscorites and Carbonatites: From Mantle to Mine. Mineralogical Society, London Wallace ME, Green DH (1988) An experimental determination of primary carbonatite magma composition. Nature 335:343-346
- Walter MJ, Bulanova GP, Armstrong LS, Keshav S, Blundy JD, Gudfinnsson G, Lord OT, Lennie AR, Clark SM, Smith CB, Gobbo L (2008) Primary carbonatite melt from deeply subducted oceanic crust. Nature 454(7204):622-625
- Weast R (1972) CRC Handbook of Chemistry and Physics. CRC Press, Boca Raton, Florida
- Widom E, Hoernle KA, Shirey SB, Schminke H-U (1999) Os isotope systematics in the Canary Islands and Madeira: Lithospheric contamination and mantle plume signatures. J Petrol 40(2):279-296
- Wolff JA (1994) Physical properties of carbonatite magmas inferred from molten salt data, and application to extraction patterns from carbonatite–silicate magma chambers. Geol Mag 131:145-153
- Wood BJ, Li J, Shahar A (2013) Carbon in the core: its influence on the properties of core and mantle. Rev Mineral Geochem 75:231-250
- Woolley AR (1982) A discussion of carbonatite evolution and nomenclature, and the generation of sodic and potassic fenites. Mineral Mag 46:7-13
- Woolley AR (1991) Extrusive carbonatites from the Uyaynah Area, United Arab Emirates. J Petrol 32:1143-1167
- Woolley AR (2003) Igneous silicate rocks associated with carbonatites: their diversity, relative abundances and implications for carbonatite genesis. Periodico di Mineralogia 72:9-17
- Woolley AR, Bailey DK (2012) The crucial role of lithospheric structure in the generation and release of carbonatites: geological evidence. Mineral Mag 76:259-270
- Woolley AR, Church AA (2005) Extrusive carbonatites: A brief review. Lithos 85(1-4):1-14
- Woolley AR, Kempe DRC (1989) Carbonatites: Nomenclature, average chemical compositions and element distribution. *In* Carbonatites: Genesis and Evolution. Bell K (ed) Unwin Hyman, London, p 1-14
- Woolley AR, Kjarsgaard BA (2008a) Carbonatite occurrences of the world: map and database. Geological Survey of Canada Open File # 5796, 28 p
- Woolley AR, Kjarsgaard BA (2008b) Paragenetic types of carbonatite as indicated by the diversity and relative abundances of associated silicate rocks: evidence from a global database. Can Mineral 46(4):741-752
- Wyllie PJ (1995) Experimental petrology of upper-mantle materials, process and products. J Geodyn 20(4):429-468
- Wyllie PJ, Huang WL (1976) Carbonation and melting reactions in the system CaO-MgO-SiO₂-CO₂ at mantle pressures with geophysical and petrological applications. Contrib Mineral Petrol 54:79-107

- Wyllie PJ, Jones AP, Deng J (1996) Rare earth elements in carbonate-rich melts from mantle to crust. *In:* Rare Earth Minerals: Chemistry, Origin and Ore deposits. Jones AP, Wall F, Williams CT (eds) Chapman and Hall, London, p 77-104
- Wyllie PJ, Tuttle OF (1960) The system CaO-CO₂-H₂O and the origin of carbonatites. J Petrol 1:1-46 Wyllie PJ, Tuttle OF (1962) Carbonatitic lavas. Nature 194:1269
- Xu C, Wang L, Song W, Wu M (2010) Carbonatites in China: a review for genesis and mineralization. Geosci Frontiers 1:105-114
- Yang K-F, Fan H-R, Santosh F, Hu FF, Wang K-Y (2011) Mesoproterozoic carbonatitic magmatism in the Bayan Obo deposit, Inner Mongolia, North China: constraints for the mechanism of super accumulation of rare earth elements. Ore Geol Rev 40(1):122-131
- Yaxley GM, Brey GP (2004) Phase relations of carbonate-bearing eclogite assemblages from 2.5 to 5.5 GPa: implications for petrogenesis of carbonatites. Contrib Mineral Petrol 146(5):606-619
- Ying J, Zhou X, Zhang H (2004) Geochemical and isotopic investigation of the Laiwu–Zibo carbonatites from western Shandong Province, China, and implications for their petrogenesis and enriched mantle source. Lithos 75(3-4):413-426
- Zaitsev AN, Keller J (2006) Mineralogical and chemical transformation of Oldoinyo Lengai natrocarbonatites, Tanzania. Lithos 91(1-4):191-207
- Zurevinski SE, Mitchell RH (2004) Extreme compositional variation of pyrochlore-group minerals at the Oka carbonatite complex, Quebec: evidence of magma mixing? Can Mineral 42:1159-1168