Experimental determination of the reaction: Magnesite + enstatite = forsterite + CO_2 in the ranges 6-25 kbar and 700-1100 °C

ANDREA M. KOZIOL¹ AND ROBERT C. NEWTON²

¹Department of Geology, University of Dayton, Dayton, Ohio 45469-2364, U.S.A. ²Department of the Geophysical Sciences, University of Chicago, Chicago, Illinois 60637, U.S.A.

ABSTRACT

The P-T equilibrium curve of the reaction of magnesite + enstatite = forsterite and CO_2 was determined in the ranges 6-25 kbar and 700-1100 °C by 53 reversed experiments carried out in 1.91 cm diameter piston-cylinder apparatus with NaCl pressure medium. Silver oxalate was used as a CO₂ source and charges were buffered at hematite-magnetite oxygen fugacity. Reaction progress was monitored by weight changes upon puncturing of CO₂-inflated quenched charge capsules and was confirmed by comparing X-ray diffractograms of charges made before and after the experiments. The data satisfy the relation: $P_{\text{FO}} = -3.215 - 4.784 \times 10^{-3} \ T + 2.542 \times 10^{-5} \ T^2$ with P in kbar and T in °C. A P-T curve calculated with the 1994 version 2.3 THERMOCALC program agrees well with our results except in the highest pressure range. Our data, together with three existing tight experimental brackets on the decarbonation reaction of magnesite to periclase and CO₂, give $\Delta H_{\rm p}^{\rm o}$ (298 K) (forsterite) = -61.20 ± 0.87 kJ/mol from the oxides. This value is in agreement with the value adopted by Berman (1988). An analysis of various proposed equations of state for CO₂ shows that only those of Mäder and Berman (1991) and Frost and Wood (1997) meet the constraints imposed by this study near 1000 °C and 10-20 kbar. The modified Redlich-Kwong (MRK)-based equations of state overestimate CO, fugacity in this pressure range.

Introduction

Carbonate minerals may be the major reservoir for C in the mantle and therefore may play an important role in the global carbon cycle. The system MgO-SiO₂-CO₂ provides a simple chemical model for understanding the relationship between silicate, carbonate, and reduced carbon phases in the mantle. Mg-rich olivine and orthopyroxene are the major minerals of mantle peridotites, and magnesite is a stable carbonate at mantle pressures greater than about 3.5 GPa (Brey et al. 1983; Kushiro et al. 1975). Magnesite has been shown to be in equilibrium with (Mg,Fe)SiO₃ perovskite and magnesiowüstite at 50 GPa and 1500–2500 K (Biellman et al. 1993), and it also has been noted, though rarely, as an inclusion in diamond (Wang et al. 1996).

The most important equilibrium governing the stability of magnesite in the Earth's mantle is

$$MgSiO_3 + MgCO_3 = Mg_2SiO_4 + CO_2.$$
 (1)
enstatite magnesite forsterite

Normal upper mantle geothermal gradients lie well within the stability field of the left-hand assemblage; decarbonation may occur in mantle regions of abnormally high temperatures (Eggler et al. 1979; Newton and Sharp 1975). However, modeling the role of decarbonation reactions in the mantle requires an equation of state for CO_2 that is accurate at mantle pressure-temperature conditions.

This study presents the results of piston-cylinder experiments on reaction 1 conducted over a broad temperature-pressure range, 700 to 1100 °C and 6 to 25 kbar. This range bridges the gap between the previous high-pressure study of Newton and Sharp (1975) and the 2 kbar work of Johannes (1969). Analysis of our data along with results on the reaction magnesite = periclase + CO₂ (Johannes and Metz 1968; Koziol and Newton 1995) leads to an improved value for the enthalpy of formation of forsterite. In addition, because reaction 1 is tightly bracketed by our experiments from 6–25 kbar, we can place limitations on the fugacity of CO₂ in this pressure-temperature range and evaluate several published CO₂ equations of state.

EXPERIMENTAL METHODS

Experiments on reaction 1 were made using procedures similar to those described in Koziol and Newton (1995). The experiments were carried out in two different piston-cylinder apparatus with slightly different designs and capabilities. All experiments were made under piston-out conditions. A press engineered for moderate pressures, referred to here as BG, was used for experiments at 6.5 to 15.5 kbar. Calibration experiments showed that no frictional pressure correction is required and that maximum pressure uncertainties are ± 200 bars. Another press, engineered for higher pressure conditions and referred to

Table 1. Reversed experiments on the reaction magnesite + enstatite = forsterite + CO $_2$ (reaction 1)

					- \		<u>, </u>
Expt.	Press used	⊤ (°C)	P (kbar)	Time (h)	Expect- ed CO ₂ loss (mg)	Actual CO ₂ loss (mg)	Reaction direction by XRD
no. 5.154 5.135 MEF-11 5.148 MEF-13 5.143 5.151 MEF-12 5.121 5.122 5.146* MEF-5 5.128 MEF-6 MEF-3 MEF-4 MEF-2 5.119 MEF-1 5.118 5.133 5.138 5.123 MEF-7 5.116 5.120 MEF-9 MEF-9 MEF-9 MEF-9 MEF-9 MEF-10 5.121 5.121					loss	loss	direction
5.130 5.140 5.142 5.136 5.137 5.139 5.152 5.134 5.145 5.144 5.132 5.150 5.153 5.159 5.158 5.159 5.160	BG BB BB BB BB BB BB BB BB BB BB BB BB B	955 963 983 984 993 1005 1006 1022 1023 1044 1063 1065 1082 1084 1100 1113 1131	15.5 16.2 16.3 18.3 16.4 18.3 15.9 18.6 18.5 20.0 21.8 20.0 21.8 20.1 22.4 22.3 24.2 24.3	14 7 6.5 18 25 20 46 14 24 1 22 42 49 42 44 43 43 20 22	1.10 1.15 1.17 1.14 1.10 1.07 1.18 1.13 1.14 1.07 1.11 1.10 1.19 1.03 1.13 1.14 1.10 1.19 1.03	0.54 0.75 0.70 0.57 1.95 0.66 2.02 1.44 0.85 1.41 1.99 0.47 1.91 0.45 1.73 0.58 1.78 0.51 0.38	$\begin{array}{lll} \text{magn} + \text{en} \\ \text{magn} + \text{en} \\ \text{magn} + \text{en} \\ \text{magn} + \text{en} \\ \text{fo} + \text{CO}_2 \\ \text{magn} + \text{en} \\ \text{fo} + \text{CO}_2 \\ \text{magn} + \text{en} \\ \text{no reaction} \\ \text{fo} + \text{CO}_2 \\ \text{magn} + \text{en} \\ \text{fo} + \text{CO}_2 \\ fo$

Note: The column "Reaction Direction by XRD" lists results of our analysis of the solid experimental product. Analysis of the CO_2 weight loss data is discussed in the text. In all cases reaction direction as judged by CO_2 loss is the same as that judged by XRD analysis.

here as BB, was used for experiments at 16 to 24.5 kbar. All operating parameters such as pressure medium, thermocouples, etc., were the same as for the low-pressure experiments. The BB press was calibrated against various fixed points in the range 800 to 900 °C, which indicated a pressure correction of -200 bars. Similar results were

obtained for the BB press by Jenkins et al. (1985) and Koziol and Newton (1988). Pressures reported in this paper are nominal pressures.

Samples consisted of homogenized powders of synthetic enstatite, synthetic magnesite, and synthetic forsterite, sealed in 1 mm diameter platinum tube segments with weighed amounts of silver oxalate (Ag₂C₂O₄) as the CO₂ source. Synthetic forsterite was prepared from a thoroughly homogenized stoichiometric mix of ultrapure SiO₂ glass and synthetic magnesite. The mix was decarbonated in a platinum crucible at 800 °C and then sintered at about 1200 °C for 3 d. The material was finely ground, pelletized, and recycled at approximately 1400 °C for 2 d. The resulting material was 99% forsterite, with a very small amount of protoenstatite, as shown by optical examination and X-ray diffraction. Unit-cell dimensions of the forsterite determined by X-ray scans with an internal standard, are (in angstroms): a = 4.752(1), b = 10.200(2), and c = 5.984(1). Preparation of other materials is discussed in Koziol and Newton (1995).

All experiments were conducted with a hematite-magnetite buffer consisting of 35–50 mg sintered reagent hematite and 5–10 mg of $\rm H_2O$ sealed with the platinum capsule in a 3 mm diameter gold tube segment of 0.15 mm wall thickness. Magnetite formed from this mixture very quickly at the temperatures and pressures of the experiments. Experiments were considered well-buffered if no weight loss of the gold capsule was detected and if the presence of both magnetite and hematite was confirmed in the buffer product.

Two methods were used to monitor reaction direction. Powder X-ray diffractometer scans of the same charges obtained before and after the experiments were compared. In addition, weight loss upon puncturing of the sample capsule was recorded. Details of the weighing technique used are in Koziol and Newton (1995). A CO₂ yield larger than expected from the Ag₂C₂O₄ decomposition indicated reaction to forsterite + CO₂ whereas a CO₂ yield smaller than expected signified magnesite growth. Final CO₂ amounts either 20% more or 20% less by weight were considered significant. X-ray diffraction scans were examined for relative increase or decrease in strength of forsterite reflections and corresponding decrease or increase in strength of enstatite and magnesite reflections.

RESULTS OF EXPERIMENTS

Character of reaction

Experiments on reaction 1 are listed in Table 1 and shown in Figure 1. These include all experiments in which the inner and outer capsules maintained constant mass. In most experiments a definite indication of reaction direction by volatile weight loss was confirmed by X-ray diffraction. A few experiments in which neither volatile nor change in X-ray reflection intensity was significant are tabulated as "no reaction."

No new phases other than silver from the decarbonation of Ag₂C₂O₄ were detected optically or with X-ray

^{*} Capsule in experiment 5.146 was inadvertently pierced before weighing and no weight-loss data could be collected.

analysis. A darker charge occasionally resulted when all of the $Ag_2C_2O_4$ was loaded in one place in a capsule. This darkening might be due to small amounts of graphite. However, graphite was never identified on the X-ray diffraction scans, so we cannot confirm its presence. It was found that loading the $Ag_2C_2O_4$ in increments interspersed with the reaction mix yielded snow-white charges. We were unable to detect any systematic perturbation of the experimental results coincident with darker color of the charges.

Purity of the CO₂ fluid phase during the experiments is a critical issue. Calculations using the THERMOCALC version 2.3 program of Holland and Powell (1990) indicate that at our experimental conditions a 10% reduction in CO₂ fugacity lowers the apparent position of reaction 1 by 10-15 °C. It is possible that amounts of H₂O too small to detect by our drying and weight-loss technique could have entered the experimental charges either by H₂ infiltration during the experiments, by adsorbed H₂O in the starting mineral mix, or from the silver oxalate. The first two sources are unlikely because of the highly oxidizing buffer used and the stringent drying procedures before sealing of the capsules. Weight loss tests by Koziol and Newton (1995) indicated that the Ag₂C₂O₄ used both in that study and the present study produced effectively pure CO₂ upon decarbonation.

If CO were present in our quenched experimental charges, it would not be detected by our weight loss technique. Rosenbaum and Slagel (1995) noted that pure CO_2 was produced from silver oxalate using a double capsule method similar to ours. However, in one piston-cylinder experiment carried out at 800 °C and 8 kbar, they observed that the mole fractions of CO_2 , H_2O , and CO in the fluid were 0.90, 0.08, and 0.02, respectively.

To investigate the integrity of our procedure, two definitive experiments at 10 kbar, 830 and 825 °C, were repeated without any silver oxalate added to the sample capsule. Both experiments resulted in complete reaction to forsterite + CO₂ after 4 d. The quenched platinum capsules were inflated with CO₂. There was no drying loss of the punctured capsules after heating at 320 °C for 20 min. If our earlier experiments had been displaced by significant quantities of H₂O or CO, then these experiments should have indicated the stability of magnesite and enstatite. It is concluded that any H₂O introduced in the silver oxalate had no significant effect on our decarbonation experiments.

Newton and Sharp (1975) found a slight increase of the unit-cell parameters of magnesite quenched from an experiment conducted at 1450 °C and 41.5 kbar. We examined the strong (104) peak of magnesite from our highest temperature experiments with X-ray diffraction at ½°/min using the nearby (610) peak of enstatite as an internal standard. No change of the position of the magnesite peak was evident, indicating that no quenchable changes occur in magnesite over the present experimental conditions.

The data plotted in Figure 1 were fitted by hand. Several fitting trials yielded virtually identical curves, as did

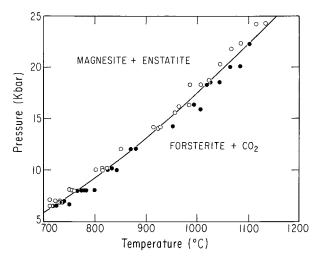


FIGURE 1. All reversal experiments of the present study on the reaction magnesite + enstatite = forsterite + CO_2 (reaction 1). Open symbols = growth of magnesite and enstatite. Filled symbols = growth of forsterite and CO_2 . Half-filled symbols = no reaction. Experimental uncertainties are the size of the symbols. Also plotted is a hand-fitted curve to the equilibrium that obeys the equation $P_{\mathrm{EQ}} = -3.215 - 4.784 \times 10^{-3} \ T + 2.542 \times 10^{-5} \ T^2$, with T in °C and P in kbar.

a mathematical fit to the midpoints of the experimental brackets. The hand-drawn curve was modeled with a polynomial expression:

$$P_{\text{EQ}} = -3.215 - 4.784 \times 10^{-3} \ T + 2.542 \times 10^{-5} \ T^2$$

with P in kbar and T in °C. This function is valid in the pressure range 6–25 kbar and satisfies all of the experimental brackets with the exception of one datum at 983 °C and 16.3 kbar (experiment no. 5.142, Table 1).

Comparison with previous results

In the MgO- SiO_2 - CO_2 system, equilibrium 1 and the carbonation-decarbonation reactions:

$$MgCO_3 = MgO + CO_2$$
 (2)
magnesite periclase

and

$$MgCO_3 + SiO_2 = MgSiO_3 + CO_2$$
 (3)
magnesite quartz enstatite

have been determined by several experimental studies. For reaction 2, the two brackets of Johannes and Metz (1968), 705 ± 5 °C at 500 bars, and 765 ± 5 °C at 1000 bars, appear to be definitive. Koziol and Newton (1995) produced an additional bracket at 715 °C, 590 ± 30 bars. The brackets of Harker and Tuttle (1955) are too broad for our analysis and the experiments of Irving and Wyllie (1975) were performed at conditions outside our study. Recent experimental work by Koziol and Newton (1995) determined reaction 3 from 640 to 900 °C in the pressure range 7.5 to 18 kbar.

Johannes (1969) was able to place constraints on re-

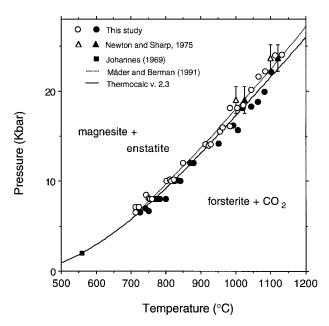


FIGURE 2. Present reversals of reaction 1 compared with unreversed experimental data of Newton and Sharp (1975) and Johannes (1969 = Half-bracket in forsterite + CO₂, field). Open symbols = growth of magnesite and enstatite. Filled symbols = growth of forsterite and CO₂. Solid curve = position of reaction 1 calculated from the Holland and Powell THERMOCALC (version 2.3) computer program. Dashed curve = position of reaction 1 as calculated by Mäder and Berman (1991).

action 1 with several experiments in the MgO-SiO₂-H₂O-CO₂ system. In hydrothermal experiments conducted at 2 kbar and 560–565 °C, a mixture of crystalline enstatite, magnesite, and a small amount of H₂O reacted to form forsterite and a fluid containing 95-98 mol% CO₂. A short projection to pure CO₂ placed reaction 1 at 558 °C at 2 kbar.

Numerous experimental brackets on reaction 1 at pressures above 19 kbar have been determined in solid pressure media apparatus (Eggler et al. 1979; Haselton et al. 1978; Newton and Sharp 1975) The latter two studies used starting mixtures of enstatite and magnesite in unsealed platinum capsules that allowed escape of CO₂ when decarbonation occurred. Eggler et al. (1979) used sealed platinum capsules that held either forsterite and Ag₂C₂O₄ or a mixture of magnesite, MgO, and SiO₂. None of these studies were done with oxygen fugacity buffers to eliminate the possibility of H₂ infiltration during the experiments. No study has demonstrated whether, when the same starting mineral mixture was used, the direction of reaction 1 was reversed by changing the experimental pressure or temperature.

Only two previous experimental brackets, those of Newton and Sharp (1975) at 19 kbar and 23.7 kbar, lie within the pressure range of the present study (Fig. 2). Their brackets agree quite well with the present determinations, considering the large pressure uncertainties (± 1.5 kbar) associated with the use of talc-glass pressure media in these earlier experiments.

A P-T equilibrium curve of reaction 1 was calculated with version 2.3 of THERMOCALC based on the data set of Holland and Powell (1990), with an equation of state for CO₂ similar in form to that of Holland and Powell (1991). For comparison, the position of this equilibrium calculated by Mäder and Berman (1991) is also plotted. The curves, shown in Figure 2, agree quite well with our experimental brackets, except for slight divergence by the Holland and Powell (1990) curve to lower pressures in the highest temperature range. Both curves provide a consistent extrapolation to lower temperatures and pressures and pass very close to the projected point at 2 kbar and 558 °C of Johannes (1969).

DISCUSSION

Enthalpy of formation of forsterite

A value of the enthalpy of formation ($\Delta H_{\rm f}^0$) of forsterite was derived from the present data, the experimental results for reaction 3 of Koziol and Newton (1995), and the three existing tight brackets for reaction 2. Supporting data, given in Table 2, include measured low-temperature and high-temperature heat capacities. Heat capacities of all the phases except magnesite were determined calorimetrically in the temperature range of the calculations; magnesite heat capacity has been measured only up to

TABLE 2. Thermodynamic data and sources relevant to derivations in the text

										вV×	
Phase	$\Delta H_{\rm f}^{\circ}$ 298	$\mathcal{S}_{\scriptscriptstyle{298}}^{\scriptscriptstyle{\circ}}$	а	$b \times 10^3$	$\mathrm{c} \times 10^{-4}$	$d \times 10^5$	е	V_{298}	$\alpha V \times 10^5$	106	Ref.
Forsterite Mg ₂ SiO ₄	-61.20 ±0.87	94.11	87.36	87.17	-369.9	-2.237	843.6	4.366	16.0	3.2	1, 2, 3
Enstatite MgSiO ₃	-33.41 ±0.83	66.27	350.7	-147.3	167.9	5.826	-4296.0	3.131	9.0	2.3	3, 4, 5
Magnesite MgCO ₃	-116.83 ±0.47	65.09	81.12	52.25	-183.20	0	0	2.803	12.7	2.6	3, 4, 6*
Periclase CO ₂	0 0	26.94 213.79	65.211 87.82	-1.270 -2.644	-46.185 70.641	0	-387.24 -998.86	1.125	4.6	0.7	6, 3 6

Note: Values for enthalpy (H), entropy (S), heat capacity coefficients (a-e), volume, expansivity (αV), and compressibility (βV) are in J, K, bar. Heat capacity: $C_P = a + bT + cT^{-2} + dT^2 + eT^{-1/2}$. Specific volume: $V(T,P) = V_{298} + (T - 298)(\alpha V) - P(\beta V)$.

References: 1 = Present study; 2 = Robie et al. (1982); 3 = Holland and Powell (1990); 4 = Koziol and Newton (1995); 5 = Krupka et al. (1985a,

¹⁹⁸⁵b); 6 = Robie et al. (1978). The αV and βV values for magnesite agree with Zhang et al. (1997).

^{*} Magnesite heat capacity coefficients are the extrapolation of ref. 6.

-2174.82(99)

T (°C)	P ₁ (kbar)	f_{CO_2} (reaction 1)	P ₂ (kbar)	f_{CO_2} (reaction 2)	ΔH_4°	ΔH_t° Fo (oxides)	$\Delta H_{\rm f}^{\circ}$ Fo (elements)
705	6.05	47.88	0.50	0.55	-27.79	-61.20	-2174.82
715	6.36	55.50	0.59	0.67	-27.54	-60.95	-2174.57
765	8.00	112.17	1.00	1.28	-28.04	-61.45	-2175.07

TABLE 3. Enthalpy of formation of forsterite derived from experimental data

Note: Fugacity and enthalpy values are in kJ/mol. Enthalpy values are at 1 bar, 298 K. CO_2 fugacity from Shmulovich and Schmonov (1978). P_1 is the pressure of reaction 1 (enstatite + magnesite = forsterite + CO_2) at the given T. P_2 is the pressure of reaction 2 (magnesite + quartz = enstatite + CO_2) at the given T. Equilibrium pressures for reaction 1 from present work; for reaction 2 from Johannes and Metz (1968) and Koziol and Newton (1995). The ΔH_4 value is the enthalpy change of reaction 4 (enstatite + periclase = forsterite).

750 K, but magnesite is eliminated between reactions 1 and 2 in the derivation given below. The three definitive brackets of reaction 2 were performed in gas-pressure vessels under closely controlled P-T conditions, with reversal of the equilibrium. This allows for three precise calculations of $\Delta H_{\rm f}^{\rm o}$ of forsterite. ${\rm CO_2}$ is also eliminated between reactions 1 and 2 at each temperature to yield reaction 4:

Average

$$MgO + MgSiO_3 = Mg_2SiO_4.$$
 (4)
periclase enstatite forsterite

The three values of $\Delta H_{\rm f}^{\rm o}$ of forsterite from the oxides at 298 K, together with the CO₂ fugacity data necessary for the calculation, are given in Table 3. Our average value is -61.20 ± 0.87 kJ from the oxides (-2174.72 kJ from the elements). The calculation relies on the value of $\Delta H_{\rm f}^{\rm o}$ of enstatite of -33.41 ± 0.83 kJ at 298 K of Koziol and Newton (1995). Using the heat capacity coefficients for forsterite of Gillet et al. (1991) makes no significant difference in the calculation. Our value of $\Delta H_{\rm f}^{\rm o}$ agrees closely with that adopted by Berman (1988: -2174.42 kJ from the elements) but less well with that used by Holland and Powell (1990: -2171.87 ± 1.62 kJ). Our value for $\Delta H_{\rm f}^{\rm o}$ of forsterite and the data in Table 2 lead to an equilibrium temperature of reaction 1 of 547 °C at 2 kbar, slightly lower than the projection of Johannes (1969).

CO₂ fugacity at mantle conditions

Previous experimental determinations of reaction 1 (Eggler et al. 1979; Haselton et al. 1978; Newton and Sharp 1975) have been used by various workers to evaluate their CO₂ equation of state (Frost and Wood 1997; Holland and Powell 1991; Mäder and Berman 1991). These different equations of state are not compared easily because each study used different tabulated thermodynamic properties of forsterite, enstatite, and magnesite, in addition to different formulations of CO₂ volume and fugacity data. Each study also incorporated different important assumptions, for example, the form of the extrapolation of the heat capacity of magnesite to temperatures above 750 K.

Our determination of the equilibrium magnesite + enstatite = forsterite + CO₂ (reaction 1) provides a further test of literature models of the equation of state of CO₂. Our experimental results are in a critical pressure-tem-

perature range between the direct PVT measurements of CO_2 volumes at low pressures and the previous studies on reaction 1 at high pressures. The position of this reaction in terms of pressure and temperature is constrained more stringently by reversed experiments than in previous studies.

-61.20(87)

Calculation of ΔG^0 of reaction 1 can be used to derive the fugacity of CO_2 and evaluate the various equations of state. We use the expression

$$\Delta G^0 = -P\Delta V^* - RT \ln f_{\text{CO}}, \tag{5}$$

where ΔG^0 is the free energy change of reaction 1 at 1 bar and the temperature of interest, P is the equilibrium pressure of reaction 1 at that temperature, and ΔV^* is the characteristic solid volume change evaluated at T and P/2. Volume and thermal expansion and isothermal compressibility coefficients are generally well-known and uncertainties due to less reliable thermodynamic data are eliminated, in particular the uncertain heat capacity of magnesite at elevated temperatures. Our tight experimental brackets allow us to evaluate ΔG^0 at 700, 750, 800, and 850 °C using volume data from Table 2 and the tabulated CO₂ fugacities of Shmulovich and Shmonov (1978) (see Table 4). The data of Zhang et al. (1997) were used to derive values for the thermal expansion and isothermal compressibility of magnesite. The ΔG^0 is a regularly varying function of temperature that can be extrapolated with small uncertainty to 1000 °C. At this temperature reaction 1 is in equilibrium at 17.4 kbar. Our conservative estimate of the uncertainty in ΔG^0 is based in part upon a 2% uncertainty in ΔV^* , which includes the range in calculated volumes from various data sets. In addition, we estimate the uncertainty in RT ln f_{co} , at 10 kbar and 1000 °C from Shmulovich and Shmonov (1978) to be ± 1300 J. This value embraces all of the estimates of RT ln f_{co} , from various published equations of state. Calculations using the $\Delta H_{\rm f}^0$ and heat capacity data in Table 2 also predict a reasonable value of ΔG^0 at 1000 °C (see Table 4), as do calculations using THERMOCALC version 2.3 (Holland and Powell 1990) and the Berman (1988) data set with updates and CO₂ fugacities as described in Mäder and Berman (1991), even though values of ΔH_f^0 for the solids in the Holland and Powell and Mäder and Berman data sets are different.

At pressures above 15 kbar the various CO₂ equations

 $-\Delta G^{\circ}$ (kJ) $\mathsf{R} T \ln f_{\mathrm{CO_2}}$ $-\Lambda V'$ Mäder & Holland & (kbar) Table 2 (°C) (kJ) (J/bar) Experimental Berman 91 Powell 700 5.89 86.58 1.602 77.35 750 7.5 97.17 1.603 85.15 85.27 107.83 93.12 800 9.23 1.604 93.03 850 11.09 118.57 1.606 100.76 100.89 151.14 1000 17.42 1.609 (123.11)123.67 123.19 124.13 ±1.42 ± 1.34

TABLE 4. Thermodynamic parameters of the reaction magnesite + enstatite = forsterite + CO₂ derived from the present experimental data

Note: RT in f_{CO_2} values from Shmulovich and Shmonov (1978). The $-\Delta G^{\circ}$ experimental is derived from the relationship $\Delta G^{\circ} = -P\Delta V^* - RT \ln f_{\text{CO}_2}$ (see text). The value in parentheses is an extrapolation which allows for the apparent decrease of $|\Delta G^{\circ}|$ with T. The $-\Delta G^{\circ}$ of Table 2 is calculated using data in Table 2. RT $\ln f_{\text{CO}_2}$ at 1000 °C and 17.42 kbar of 151.14 kJ is consistent with our experimental ΔG° . Holland & Powell value calculated using version 2.3 (1994) of THERMOCALC.

of state (Bottinga and Richet 1981; Frost and Wood 1997; Holland and Powell 1991; Kerrick and Jacobs 1981; Mäder and Berman 1991; Saxena and Fei 1987; Sterner and Pitzer 1994) start to diverge in their estimates of volume and fugacity, and our data may be used to discriminate among them. This is shown in Figure 3, which is an isothermal plot of ln $\gamma_{\rm CO_2}$ vs. pressure at 1000 °C. The bracket at 17.4 kbar is derived from the calculations described above and based on data in Table 4. Uncertainty in our calculated value of ln $\gamma_{\rm CO_2}$ due to uncertainty in the

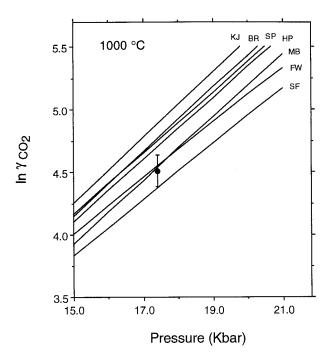


FIGURE 3. Isothermal plot of $\ln \gamma_{\text{CO}_2}$ as calculated by various equations of state against pressure. The bracket at 17.4 kbar is calculated from our data as described in the text. KJ = Kerrick and Jacobs (1981); BR = Bottinga and Richet (1981); SP = Sterner and Pitzer (1994); HP = Holland and Powell (1991); MB = Mäder and Berman (1991); FW = Frost and Wood (1997); SF = Saxena and Fei (1987).

experimentally determined position of reaction 1 is negligible. The equations of state of Mäder and Berman (1991) and Frost and Wood (1997) fit the constraint calculated from our experimental data but the other models either over- or under-estimate $\ln \gamma_{\rm CO_2}$ with the MRK models in particular tending toward over-estimation. Kerrick and Jacobs (1981) note that their formulation may not be reliably extrapolated to pressure approaching 20 kbar. Further work on the enstatite-magnesite-forsterite-CO₂ equilibria or related equilibria will aid in the analysis of published equations of state for CO₂.

ACKNOWLEDGMENTS

This research was supported by National Science Foundation grant no. EAR-9310264. Additional support was provided by a University of Dayton Research Institute seed grant to Andrea Koziol. We thank Volkmar Trommsdorff for helpful discussions and K. Hagan for help in assessing X-ray diffraction data. Critical comments by J.A.D. Connolly, J.G. Liou, and D.M. Jenkins improved the paper.

REFERENCES CITED

Berman, R.G. (1988) Internally consistent thermodynamic data for minerals in the system Na₂O-K₂O-CaO-MgO-FeO-Fe₂O₃-Al₂O₃-SiO₂-TiO₂-H₂O-CO₃. Journal of Petrology, 29, 445–522.

Biellman, C., Gillet, P., Guyot, F., Peyronneau, J., and Reynard, B. (1993) Experimental evidence for carbonate stability in the Earth's lower mantle. Earth and Planetary Science Letters, 118, 31–41.

Bottinga, Y. and Richet, P. (1981) High pressure and temperature equation of state and calculation of the thermodynamic properties of gaseous carbon dioxide. American Journal of Science, 281, 615–660.

Brey, G., Brice, W.R., Ellis, D.J., Green, D.H., and Harris, K.L. (1983) Pyroxene-carbonate reactions in the upper mantle. Earth and Planetary Science Letters, 62, 63–74.

Eggler, D.H., Kushiro, I., and Holloway, J.R. (1979) Free energies of decarbonation reactions at mantle pressures: I. Stability of the assemblage forsterite-enstatite-magnesite in the system MgO-SiO₂-CO₂-H₂O to 60 kbar. American Mineralogist, 64, 288–293.

Frost, D.J. and Wood, B.J. (1997) Experimental measurements of the fugacity of CO₂ and graphite/diamond stability from 35 to 77 kbar at 925 to 1650 °C. Geochimica et Cosmochimica Acta, 61, 1565–1574.

Gillet, P., Richet, P., Guyot, F., and Fiquet, G. (1991) High-temperature thermodynamic properties of forsterite. Journal of Geophysical Research, 96, 11805–11816.

Harker, R.I. and Tuttle, O.F. (1955) Studies in the system CaO-MgO-CO₂: I. The thermal dissociation of calcite, dolomite and magnesite. American Journal of Science, 253, 209–224.

Haselton, H.T.J., Sharp, W.E., and Newton, R.C. (1978) CO₂ fugacity at

^{*} ΔV^* (solid volume change evaluated at T and P/2) calculated from data in Table 2.

[†] Denotes short extrapolation.

- high temperatures and pressures from experimental decarbonation reactions. Geophysical Research Letters, 5, 753–756.
- Holland, T.J.B. and Powell, R. (1990) An enlarged and updated internally consistent thermodynamic dataset with uncertainties and correlations: The system K₂O-Na₂O-CaO-MgO-MnO-FeO-Fe₂O₃-Al₂O₃-TiO₂-SiO₂-C-H₂-O₂. Journal of Metamorphic Geology, 8, 89–124.
- ———(1991) A compensated-Redlich-Kwong (CORK) equation for volumes and fugacities of CO₂ and H₂O in the range 1 bar to 50 kbar and 100–1600 degrees C. Contributions to Mineralogy and Petrology, 109, 265–273.
- Irving, A.J. and Wyllie, P.J. (1975) Subsolidus and melting relationships for calcite, magnesite and the join CaCO₃-MgCO₃ to 36 kb. Geochimica Cosmochimica Acta, 39, 35–53.
- Jenkins, D.M., Newton, R.C., and Goldsmith, J.R. (1985) Relative stability of Fe-free zoisite and clinozoisite. Journal of Geology, 93, 663–672.
- Johannes, W. (1969) An experimental investigation of the system MgO-SiO₂-H₂O-CO₂. American Journal of Science, 267, 1083–1104.
- Johannes, W. and Metz, P. (1968) Experimentelle Bestimmungen von Gleichgewichtsbeziehungen im System MgO-CO₂-H₂O. Neues Jahrbuch für Mineralogie Monatshefte, 15–26.
- Kerrick, D.M. and Jacobs, C.K. (1981) A modified Redlich-Kwong equation for H₂O, CO₂, and H₂O-CO₂ mixtures at elevated pressures and temperatures. American Journal of Science, 281, 735–767.
- Koziol, A.M. and Newton, R.C. (1988) Redetermination of the anorthite breakdown reaction and improvement of the plagioclase-garnet-Al₂SiO₅-quartz geobarometer. American Mineralogist, 73, 216–223.
- ————(1995) Experimental determination of the reactions magnesite + quartz = enstatite + CO₂ and magnesite = periclase + CO₂ and enthalpies of formation of enstatite and magnesite. American Mineralogist, 80, 1252–1260.
- Krupka, K.M., Hemingway, B.S., Robie, R.A., and Kerrick, D.M. (1985a) High-temperature heat capacities and derived thermodynamic properties of anthophyllite, diopside, dolomite, enstatite, bronzite, talc, tremolite, and wollastonite. American Mineralogist, 70, 261–271.
- Krupka, K.M., Robie, R.A., Hemingway, B.S., Kerrick, D.M., and Ito, J. (1985b) Low-temperature heat capacities and derived thermodynamic

- properties of anthophyllite, diopside, enstatite, bronzite, and wollastonite. American Mineralogist, 70, 249–260.
- Kushiro, I., Satake, H., and Akimoto, S. (1975) Carbonate-silicate reactions at high pressures and possible presence of dolomite and magnesite in the upper mantle. Earth and Planetary Science Letters, 28, 116–120.
- Mäder, U.K. and Berman, R.G. (1991) An equation of state for carbon dioxide to high pressure and temperature. American Mineralogist, 76, 1547–1559.
- Newton, R.C. and Sharp, W.E. (1975) Stability of forsterite + CO₂ and its bearing on the role of CO₂ in the mantle. Earth and Planetary Science Letters. 26. 239–244.
- Robie, R.A., Hemingway, B.S., and Fisher, J.R. (1978) Thermodynamic properties of minerals and related substances at 298.15 K and 1 bar (10^s pascals) pressure and at higher temperatures. United States Geological Survey Bulletin, 1452, 1–456.
- Robie, R.A., Hemingway, B.S., and Takei, H. (1982) Heat capacities and entropies of Mg₂SiO₄, Mn₂SiO₄, and Co₂SiO₄ between 5 and 380 K. American Mineralogist, 67, 470–482.
- Rosenbaum, J.M. and Slagel, M.M. (1995) C-O-H speciation in piston-cylinder experiments. American Mineralogist, 80, 109–114.
- Saxena, S.K. and Fei, Y. (1987) High pressure and high temperature fluid fugacities. Geochimica et Cosmochimica Acta, 51, 783–791.
- Shmulovich, K.I. and Shmonov, V.M. (1978) Tables of thermodynamic properties of gases and liquids (carbon dioxide), 165 p. USSR Academy of Sciences, Moscow Bureau of Standards, Moscow.
- Sterner, S.M. and Pitzer, K.S. (1994) An equation of state for carbon dioxide valid from zero to extreme pressures. Contributions to Mineralogy and Petrology, 117, 362–374.
- Wang, A., Pasteris, J.D., Meyer, H.O.A., and Dele-Duboi, M.L. (1996) Magnesite-bearing inclusion assemblage in natural diamond. Earth and Planetary Science Letters, 141, 293–306.
- Zhang, J., Martinez, I., Guyot, F., and Gillet, P. (1997) X-ray diffraction study of magnesite at high pressure and high temperature. Physics and Chemistry of Minerals, 24, 122–130.

Manuscript received March 3, 1997 Manuscript accepted November 5, 1997